RED LAKE WATERSHED DISTRICT March 11, 2021, 9:00 a.m. Agenda The meeting has a Zoom option due to the current pandemic situation.

Meeting Participation via Zoom Information:

Join by Zoom Meeting

Telephone: 1-312-626-6799 Meeting ID: 910 0887 4955 Passcode: 321597

9:00 a.m.	Call to Order	Action
	Review and approve agenda	Action
	Requests to appear	Information
	February 25, 2021 Minutes	Action
	Financial Report dated March 10, 2021	Action
9:15 a.m.	2020 Audit, Brian Opsahl, Brady Martz	Info./Action
9:30 a.m.	Threat Ring Dike, RLWD Project No. 129AS - Bid Opening,	Info./Action
	Thief River Falls Westside FDR Project, RLWD Project No. 178 MnDOT Amended Agreement	Information Info./Action
	Black River Impoundment, RLWD Project No. 176 Trees	Information Info./Action
10:30 a.m.	Hearing - Pine Lake Flood Damage Reduction & Fish Habitat, RLWD Project 26B	Info./Action
	JD 72, RLWD Project No. 41 - Joint Powers Board Meeting	Information
	Administrators Update	Information
	Legal Counsel Update	Information
	Managers' updates	Information
	Adjourn	Action
UPCOMING I	MEETINGS	

March 15, 20201****POSTPONED**** RLWD Advisory Committee Meeting**POSTPONED**March 16, 2021RRWMB Meeting, 9:00 a.m.March 25, 2021RLWD Board Meeting, 9:00 a.m.April 8, 2021RLWD Board Meeting, 9:00 a.m.



RED LAKE WATERSHED DISTRICT Board of Manager's Minutes February 25, 2021

President Dale M. Nelson called the meeting to order at 9:00 a.m. at the Red Lake Watershed District Office, Thief River Falls, MN.

Present: Managers Dale M. Nelson, Allan Page, LeRoy Ose, Terry Sorenson, Gene Tiedemann, Tom Anderson, and Brian Dwight. Staff Present: Myron Jesme and Tammy Audette, and Legal Counsel, Delray Sparby.

The Board reviewed the agenda. A motion was made by Ose, seconded by Page, and passed by unanimous vote that the Board approve the agenda. Motion carried.

The Board reviewed the February 11, 2021 minutes. Motion by Sorenson, seconded by Anderson, to approve the February 11, 2021 Board meeting minutes as presented. Motion carried.

The Board reviewed the Financial Report dated February 24, 2021. Motion by Tiedemann, seconded by Page, to approve the Financial Report dated February 24, 2021. Motion carried.

Hearing notices and legal advertisements have been finalized for the Pine Lake FDR and Fish Habitat Project, RLWD Project No. 28B hearing to be held at 10:30 a.m. on March 24, 2021 at the District office. Manager Anderson questioned who received hearing notices? Notices were sent to landowners within the benefitted area and downstream landowners adjacent to the Lost River to Gonvick.

Administrator Jesme stated that the District applied for and received a \$166,000 grant from the RRWMB and a \$250,000 BWSR Clean Water Funds Competitive Grant for construction of the Thief River Falls Oxbow Project, RLWD Project No. 46Q. The estimated project cost is \$500,000, with a remaining balance of needed funds in the amount \$84,000. Discussion was held on the administrative portion of the grants that the District will be required to complete for the Work Plans and various reporting requirements. Wayne Johnson, City of Thief River Falls, stated that in 2017 the city applied for a Storm Water Assessment Grant that identified 10 projects within the city limits. The city prioritized the projects, and applied for BWSR funding in 2018/2019, where three riverbank sloughing projects were funded and are currently being designed. The next priority project was the oxbow project. Johnson stated that the city hired HDR Engineering, Inc., to complete a preliminary design of the project, further stating that the city has spent approximately \$38,000 for design and survey. Jesme referenced invoices in the amount of \$42,769.25, that were included in the packet from HDR Engineering, Inc., that have not been paid yet for completion of the Environmental Assessment Worksheet. The City of Thief River Falls is requesting a partnership from the District for financial assistance in the amount of \$50,000. Staff member Corey Hanson discussed the benefits of the project, further stating that a Work Plan needs to be submitted by March 15, 2021. Manager Dwight inquired if any administrative costs are included in the grant applications. Hanson stated that he will look into the administrative portion of the grants. Motion by Dwight, seconded by Ose, to partner

Red Lake Watershed District February 25, 2021 Page **2** of **4**

with the City of Thief River Falls in the amount of \$50,000 for construction of the Thief River Falls Oxbow Project, RLWD Project No. 46Q. Motion carried. Motion by Ose, seconded by Sorenson, to authorize payment of invoices to HDR Engineering, Inc., in the amount of \$42,769.25, for the Thief River Falls Oxbow Project, RLWD Project No. 46Q. Motion carried.

Engineer Nate Dalager, HDR Engineering, Inc., stated that he has not heard from R.J. Zavoral & Sons, Inc., regarding Change Order No. 8 for the Thief River Falls Flood Damage Reduction Project, RLWD Project No. 178. A meeting with all the project partners will be held on February 26, 2021. Dalager will provide additional information at the March 11, 2021 Board meeting.

Administrator Jesme reviewed the November 12, 2020 RLWD Board meeting minutes, indicating that the Board motioned for a 50/50 ring dike cost share with the RRWMB. The landowner would pay 12.5% of the District's 50% share. Jesme stated that the RRWMB approved the cost share requested at their February 11, 2021 meeting. Executive Director Rob Sip, RRWMB, reaffirmed the RRWMB's Board's decision, further stating that the RRWMB was capped at \$100,000 per ring dike.

Engineer Tony Nordby, Houston Engineering, Inc., discussed the utilities meeting for the Black River Impoundment, RLWD Project No. 176. The meeting allowed for the coordination of construction between the utility companies and R.J. Zavoral & Sons, Inc. Nordby stated that Zavoral's will start on the south diversion ditch first. Dependent on the weather and frost conditions, construction is anticipated to be started around April 15, 2021. Notice will need to be given to Pennington County, as there will be one full county road closure. Administrator Jesme is working on landowner easements, with a majority of the south diversion ditch easements being sent out to the landowners. Jesme spoke with representatives from the Black River Church regarding planting of trees.

Staff member Nick Olson stated that the aeration system on Pine Lake, RLWD Project No. 35, began on February 16, 2021. Olson is required to inspect the system weekly. Very little fish kill is anticipated.

The Policy Committee for the Clearwater River One Watershed One Plan (1W1P) met for the first time on February 24, 2021 via virtual meeting. The Bylaws were approved by the Policy Committee. BWSR approved the Work Plan's proposed work. Houston Engineering, Inc., is the consultant and will assist on an as-needed basis.

The hearing for the re-determination of benefits for Judicial Ditch 72, RLWD Project No. 41 and State Ditch 61 will be held April 6, 2021, time to be determined, at the McIntosh Community Center.

The Board reviewed a petition from landowners Wayne and Debra Vettleson to allow drainage of a portion of the W1/2 SE1/4, Section 26 and the SE1/4, Section 35, Equality Township, Red Lake County, to be included into the Ditch No. 1, RLWD Project No. 115 benefitted area. Staff member Nick Olson stated that Vettleson submitted a tile permit, Permit No. 19181, in which a portion of that area currently drains into Ditch 1-Lateral B, RLWD Project No. 5. Legal Counsel

Red Lake Watershed District February 25, 2021 Page **3** of **4**

Sparby noted that the District would need to hold a hearing to allow Vettleson to drain into the Ditch 1, RLWD Project No. 115 benefitted area. Motion by Page, seconded by Tiedemann, to approve the Petition from Wayne and Debra Vettleson to Petition into the Ditch 1, RLWD Project No. 115 benefitted area as to form, and to hold a hearing on April 22, 2021 at 9:30 a.m. at the District office, for input regarding the requested inclusion of land into the Ditch 1, RLWD Project No. 115 benefitted area. Motion carried.

Motion by Tiedeman, seconded by Ose, to Table Permit No. 21001, Rolandsom Family, LLP, Smiley Township, Pennington County, for further review. Motion carried.

Motion by Tiedeman, seconded by Sorenson, to Table Permit No. 21002, Red Lake County Highway Department, Garnes Township, Red Lake County, for further review. Motion carried.

The Board reviewed the permits for approval. Motion by Tiedemann, seconded by Page, to approve the following permits with conditions stated on the permit: No. 21003, Red Lake County Highway Department, Emardville Township, Red Lake County; No. 21004, Red Lake County Highway Department, Garnes Township, Red Lake County; and No. 21005, Curtis Swanson, Bray Township, Pennington County. Motion carried.

The Board reviewed correspondence from the MnDNR regarding the Snegirev Well Interference Investigation Report.

Discussion was held on postponing the scheduled March 15, 2021 RLWD Advisory Committee meeting due to the current COVID 19 pandemic. It was the consensus of the Board, to have Staff member Tammy Audette contact the Chairman of the RLWD Advisory Committee for his opinion on postponing the meeting.

Administrator Jesme reviewed some minor changes on the Engineering Senior/Hydro II job description regarding supervisory role. Motion by Ose, seconded by Dwight, for approval of the corrected changes. Motion carried.

Administrator Jesme reviewed the jobs postings for the Engineering Senior/Hydro II and the Ditch Inspector/Technician II positions. Jesme stated that if an applicant does not meet the qualifications of the position applied for, the District could hire the individual at a different position and work them up from there. The District has two positions open and three job descriptions that we could use.

Manager Dwight discussed items that came up at the Budget and Salary Committee meeting regarding recent staff exit interviews. Discussion was held on giving employees a Board member to go to, or the opportunity to sit down with the committee if the employee wishes to as they exit employment with the District. Manager Dwight stated that a policy would need to be set up to follow proper procedures. Manager Sorenson discussed employee performance behavior reviews to either help promote the employee or address corrective issues. Sparby indicated that staff should meet with the Administrator prior to meeting with the Board to allow the Administrator to first address and attempt to resolve any concerns. Manager Dwight stated that he would like to pursue it with procedural language and bring it back to the Board for

Red Lake Watershed District February 25, 2021 Page **4** of **4**

review. Sorenson referenced that reviews are also completed to retain employees and to review if any corrective issues need to be done. Discussion was held on completion of an annual review with Jesme.

Administrators update:

- Jesme and Manager Ose attended the February 16, 2021 RRWMB meeting.
- Jesme and Staff member Hanson attended the Clearwater River 1W1P Policy Committee meeting on February 24, 2021. The next meeting is scheduled for March 24 at 1:00 p.m.
- There was a Red Lake River 1W1P meeting on February 22nd, to discuss the upcoming RCPP/BWSR funding agreement, and if it would be an option for a 1W1P. No decision was made.
- A Planning Work Group meeting for the Thief River 1W1P will be held on March 4th at 10:00 a.m.
- Jesme and Manager Ose participated in the Red River Flood Damage Reduction Work Group meeting.
- Jesme, Manager Ose, and Staff member Olson will participate in the Moose River Interagency meeting on March 3 at 9:30 a.m.
- Included in the packet was correspondence from Anya Kaplan-Seem who is working on her PhD and plans on coming to the Red River Valley to complete some research.

Legal Counsel Sparby stated that the Appeal for Ditch 17, RLWD Project No. 179, will be held via Zoom on March 31st. Sparby stated that if anyone wishes to sit in on the meeting to notify him.

Motion by Ose, seconded by Sorenson, to adjourn the meeting. Motion carried.

LeRoy Ose, Secretary

RED LAKE WATERSHED DISTRICT Financial Report for March 10, 2021

Ck#	Check Issued to:	Description	Amount
online	EFTPS	Withholding for FICA, Medicare, and Federal taxes	3,494.69
online	MN Department of Revenue	Withholding taxes	642.66
	Public Employees Retirement Assn.	PERA	2,170.85
	HDR, Inc.	TRF Oxbow engineering fees	42,769.25
	5 Pamela Naplin, Trustee of RLT	Temporary and permanent easements-Black River Impoundme	6,748.22
	S City of Thief River Falls	Electricity, water, sewer, etc.	894.98
	7 Sjoberg's Cable TV	Internet expense	106.95
	3 APG Media of MN	Engineering Senior and Ditch Inspector ads	295.00
	Aramark	Office rug rental	45.39
) Tammy Audette	Clean office in February	320.00
	Corporate Technologies LLC	*See below for explanation	384.98
	2 Crookston Times Printing	Engineering Senior and Ditch Inspector ads	533.03
	3 Delta Dental	Dental insurance premium	437.45
	1 The Exponent	Engineering Senior and Ditch Inspector ads	390.00
	5 Gordy's Plumbing	Parts and labor to repair bathroom toilet	92.80
	δ Hugo's #7	Board meeting and building maintenance supplies	170.62
38707	⁷ Les's Sanitation, Inc.	Garbage pickup	35.74
38708	3 Mahnomen Pioneer	Engineering Senior and Ditch Inspector ads	192.10
) Marco	Monthly copier expense	85.58
) Matrix Trust Company	Deferred Compensation	692.62
	MN Energy Resources	Heating expense	112.58
	2 NCPERS Group Life Insurance	Staff life insurance premium	96.00
	B Dale M. Nelson	Mileage	31.36
	Northwest Beverage, Inc.	H20 for office	9.00
	5 Northwestern Mutual Financial	Deferred Compensation	692.62
	S Olson Construction	Plow and sand parking lot in February	180.00
	Pomp's Tire-TRF	Repair flat tire for 2015 Ford pickup	26.00
	3 Richards Publishing	1yr.subscription, aeration ad, and Eng.Specialist & Ditch Insp.ads	262.75
	Rinke-Noonan	Legal fees to review and submit audit letter to Brady Martz	200.00
) Roseau Times-Region & Regional	Engineering Senior and Ditch Inspector ads	406.80
	Sun Life Financial	Staff life insurance premium	93.20
	2 Thirteen Towns	Engineering Senior and Ditch Inspector ads	153.60
	3 Gene Tiedemann	Mileage	196.00
	Thief River Falls Times	Engineering Senior and Ditch Inspector ads	436.75
	5 Warren Sheaf	Engineering Senior and Ditch Inspector ads	193.50
	Widseth Smith Nolting	Engineering fees for Threat Ring Dike	2,275.00
	Robert S. & Dorinda K. Sorvig	Marketable fee title-Black River Impoundment	38,413.99
direct	Further	FSA returned	(30.00)
online	Blue Cross Blue Shield	Health insurance premium for March	3,287.50
direct	Brian Dwight	Mileage	126.56
direct	Terry Sorenson		84.00
online	Further Payroll	HSA staff contributions	177.50
	Check #12170-12178		11,442.83
	Total Checks	\$	119,370.45

*Corporate Technologies LLC	
Labor to cleanup SurfacePro	125.00
Battery for Server Battery Backup	199.99
Wireless keyboard and mouse	<u>59.99</u>
Total	384.98

Banking

Northern State Bank	
Balance as of February 24, 2021	\$ 124,976.28
Total Checks Written	(119,370.45)
Receipt #989916 Northern State Bank-Monthly interest	85.15
Receipt #989919 State of Minnesota-State Ditch 83 payment (2 years)	32,000.00
Receipt #989920 Transfer in from American Federal Bank	 150,000.00
Balance as of March 10, 2021	\$ 187,690.98
Current interest rate is .20%	
American Federal Bank-Fosston	
Balance as of February 24, 2021	\$ 1,964,416.44
Receipt #989914 Polk County-2nd half of 2020 Riparian aid	5,370.50
Receipt #989915 Marshall County-Delinquent State Dt. 83 settlement	1,732.93
Receipt #989917 American Federal Bank-Monthly interest	867.77
Receipt #989918 Loren/Marjean Sanderson-Reimbursement for health and dental insurance	795.45
Receipt #989920 Transfer to Northern State Bank	 (150,000.00)
Balance as of March 10, 2021	\$ 1,823,183.09
Current interest rate is .65%	

Unity Bank-CD 12 month CD @ .84% Mature July 2021 Interest paid quarterly

\$ 200,000.00

RED LAKE WATERSHED DISTRICT THIEF RIVER FALLS, MINNESOTA

AUDITED FINANCIAL STATEMENTS

FOR THE YEAR ENDED DECEMBER 31, 2020

TABLE OF CONTENTS

	^{>} age
OFFICIAL DIRECTORY	1
INDEPENDENT AUDITOR'S REPORT	2
MANAGEMENT'S DISCUSSION AND ANALYSIS (UNAUDITED)	5
BASIC FINANCIAL STATEMENTS	
Statement of Net Cash Position	15
Statement of Activities Arising from Cash Transactions	16
Statement of Balances Arising From Cash Transactions - Governmental Funds	17
Statement of Cash Receipts, Disbursements, and Changes in Cash Fund Balances - Governmental Funds	18
Reconciliation of Changes in Fund Balances of Governmental Funds to the Statement o Activities	f 19
Statement Of Assets and Liabilities – Fiduciary Funds	20
Statement of Changes in Net Cash Position – Fiduciary Funds	21
Notes to the Basic Financial Statements	22
SUPPLEMENTARY INFORMATION	
Budgetary Comparison Schedule – General Fund	35
Note to the Budgetary Comparison Schedule	36
SUPPLEMENTARY STATEMENTS	
Statement of Receipts and Disbursements and Changes in Fund Balance – All Funds	37
Statement of Direct Expenditures by Classification – Governmental Funds	40
INDEPENDENT AUDITOR'S REPORT ON MINNESOTA LEGAL COMPLIANCE	41
INDEPENDENT AUDITOR'S REPORT ON INTERNAL CONTROL OVER FINANCIAL REPORTING AND ON COMPLIANCE AND OTHER MATTERS BASED ON AN AUDIT OF FINANCIAL STATEMENTS PERFORMED IN ACCORDANCE WITH GOVERNMEN AUDITING STANDARDS	
Schedule of Findings and Responses	44
Corrective Action Plan	45

RED LAKE WATERSHED DISTRICT OFFICIAL DIRECTORY DECEMBER 31, 2020

Board of Managers

Manager

<u>County</u>

Position 199

President

Dale M. Nelson Pennington

Gene Tiedemann

LeRoy Ose

Terry Sorenson

Brian Dwight

Allan Page

Les Torgerson

East Polk Beltrami

West Polk

Marshall

Red Lake

Clearwater

Vice President

Secretary

Treasurer

Manager

Manager

Manager

BradyMartz

INDEPENDENT AUDITOR'S REPORT

Board of Managers Red Lake Watershed District Thief River Falls, Minnesota

Report on the Financial Statements

We have audited the accompanying modified cash basis financial statements of the governmental activities, each major fund, and the remaining fund information of the Red Lake Watershed District as of and for the year ended December 31, 2020, and the related notes to the financial statements, which collectively comprise the District's basic financial statements as listed in the table of contents.

Management's Responsibility for the Financial Statements

Management is responsible for the preparation and fair presentation of these financial statements in accordance with the modified cash basis of accounting described in Note 1; this includes determining that the modified cash basis of accounting is an acceptable basis for the preparation of the financial statements in the circumstances. Management is also responsible for the design, implementation, and maintenance of internal control relevant to the preparation and fair presentation of financial statements that are free from material misstatement, whether due to fraud or error.

Auditor's Responsibility

Our responsibility is to express opinions on these financial statements based on our audit. We conducted our audit in accordance with auditing standards generally accepted in the United States of America and the standards applicable to financial audits contained in *Government Auditing Standards*, issued by the Comptroller General of the United States. Those standards require that we plan and perform the audit to obtain reasonable assurance about whether the financial statements are free from material misstatement.

An audit involves performing procedures to obtain audit evidence about the amounts and disclosures in the financial statements. The procedures selected depend on the auditor's judgment, including the assessment of the risks of material misstatement of the financial statements, whether due to fraud or error. In making those risk assessments, the auditor considers internal control relevant to the entity's preparation and fair presentation of the financial statements in order to design audit procedures that are appropriate in the circumstances, but not for the purpose of expressing an opinion on the effectiveness of the entity's internal control. Accordingly, we express no such opinion. An audit also includes

evaluating the appropriateness of accounting policies used and the reasonableness of significant accounting estimates made by management, as well as evaluating the overall presentation of the financial statements.

We believe that the audit evidence we have obtained is sufficient and appropriate to provide a basis for our audit opinions.

Opinions

In our opinion, the financial statements referred to above present fairly, in all material respects, the respective modified cash basis financial position of the governmental activities, each major fund, and the remaining fund information of the Red Lake Watershed District, as of December 31, 2020, and the respective changes in modified cash basis financial position for the year then ended in conformity with the basis of accounting described in Note 1.

Basis of Accounting

We draw attention to Note 1 of the financial statements, which describes the basis of accounting. The financial statements are prepared on the modified cash basis of accounting, which is a basis of accounting other than accounting principles generally accepted in the United States of America. Our opinions are not modified with respect to the matter.

Other Matters

Other Information

Our audit was conducted for the purpose of forming opinions on the financial statements that collectively comprise the Red Lake Watershed District's basic financial statements. The official directory, management's discussion and analysis, budgetary comparison schedule, statement of receipts and disbursements and changes in fund balance, and statement of direct expenditures by classification as shown in the table of contents are presented for purposes of additional analysis and are not a required part of the basic financial statements.

The budgetary comparison schedule, statement of receipts and disbursements and changes in fund balance, and the statement of direct expenditures by classification are the responsibility of management and were derived from and relate directly to the underlying accounting and other records used to prepare the basic financial statements. Such information has been subjected to the auditing procedures applied in the audit of the basic financial statements and certain additional procedures, including comparing and reconciling such information directly to the underlying accounting and other records used to prepare the basic financial statements or to the basic financial statements themselves, and other additional procedures in accordance with auditing standards generally accepted in the United States of America. In our opinion, the budgetary comparison schedule and the supplementary statements are fairly stated in all material respects in relation to the financial statements as described in the basis of accounting described in Note 1.

The official directory and the management's discussion and analysis section have not been subjected to the auditing procedures applied in the audit of the basic financial statements, and accordingly, we do not express an opinion or provide any assurance on them.

Other Reporting Required by Government Auditing Standards

In accordance with *Government Auditing Standards*, we have also issued our report dated March 4, 2021 on our consideration of the Red Lake Watershed District's internal control over financial reporting and on our tests of its compliance with certain provisions of laws, regulations, contracts, and grant agreements and other matters. The purpose of that report is to solely describe the scope of our testing of internal control over financial reporting and compliance and the results of that testing, and not to provide an opinion on the effectiveness of the District's internal control over financial report is an integral part of an audit performed in accordance with *Government Auditing Standards* in considering Red Lake Watershed District's internal control over financial reporting and compliance.

Porady Martz

BRADY, MARTZ & ASSOCIATES, P.C. THIEF RIVER FALLS, MINNESOTA

March 4, 2021

Our discussion and analysis of the Red Lake Watershed District's financial performance provides an overview of the District's financial activities for the fiscal year ended December 31, 2020, within the limitations of the District's modified cash basis of accounting. Please read it in conjunction with the District's financial statements that begin on page 15.

FINANCIAL HIGHLIGHTS

- The District's governmental funds total expenditures exceeded total revenues, on the modified cash basis of accounting, by \$5,180,153 for the year ended December 31, 2020.
- The general fund showed an increase on the modified cash basis fund balance in the amount of \$57,116.
- The District's General Fund ended the year with a fund balance of \$209,238.
- The District's combined fund balance at the close of the current year was \$2,219,500.

Overview of the Financial Statements

This annual report is presented in a format consistent with the presentation requirements of the Governmental Accounting Standards Board (GASB) Statement No. 34, as applicable to the District's modified cash basis of accounting.

Report Components

This annual report consists of five parts as follows:

Government—Wide Financial Statements: The Statement of Net Cash Position and the Statement of Activities Arising from Cash Transactions on pages 15 and 16 provide information about the activities of the District government-wide (or "as a whole") and present a longer-term view of the District's finances.

Fund Financial Statements: Fund financial statements (starting on page 17) focus on the individual parts of the District government. Fund financial statements also report the District's operations in more detail than the governmental-wide statements by providing information about the District's most significant ("major") funds. For governmental activities, these statements tell how these services were financed in the short term as well as what remains for future spending.

Notes to the Basic Financial Statements: The notes to the basic financial statements are an integral part of the government-wide and fund financial statements and provide expanded explanation and detail regarding the information reported in the statements.

Other Supplementary Information: This Management's Discussion and Analysis and the General Fund Budgetary Comparison Schedule (starting on page 35) represent other financial information. Such information provides users of this report with additional data that supplements the government-wide statements, fund financial statements, and notes (referred to as "the basic financial statements").

Other Supplementary Statements: This part of the annual report (starting on page 37) includes other supplemental financial information which is provided to address certain specific needs of various users of the District's annual report. These statements and schedules include individual Fund Statements for Governmental units.

Basis of Accounting

The District has elected to present its financial statements on a modified cash basis of accounting. This modified cash basis of accounting is a basis of accounting other than accounting principles generally accepted in the United States of America. Basis of accounting is a reference to when financial events are recorded, such as the timing for recognizing revenues, expenses, and their related assets and liabilities. Under the District's modified cash basis of accounting, revenues and expenses and related assets and liabilities are recorded when they result from cash transactions, except for the recording of depreciation expense on the capital assets in the government-wide financial statements.

As a result of the use of this cash basis of accounting, certain assets and their related revenues (such as accounts receivable and revenue for billed or provided services not yet collected) and certain liabilities and their related expenses (such as accounts payable and expenses for goods or services received but not yet paid, and accrued expenses and liabilities) are not recorded in the basic financial statements. Therefore, when reviewing the financial information and discussion within this annual report, the reader should keep in mind the limitations resulting from the use of the modified cash basis of accounting.

Reporting the District as a Whole

The District's Reporting Entity Presentation

This annual report includes all activities for which the Red Lake Watershed District Board of Managers is fiscally responsible. These activities, defined as the District's reporting entity, are operated within separate legal entities that make up the primary government. The District has no reportable component units.

The Government-Wide Statement of Net Cash Position and the Statement of Activities Arising from Cash Transactions

Our financial analysis of the District as a whole begins on page 7. The government-wide financial statements are presented on pages 15 and 16. One of the most important questions asked about the District's finances is, "Is the District as a whole better off or worse off as a result of the year's activities?" The Statement of Net Cash Position and the Statement of Activities Arising from Cash Transactions report information about the District as a whole and about its activities in a way that helps answer this question. These statements include all of the District's assets and liabilities resulting from the use of the modified cash basis of accounting.

These two statements report the District's net cash position and changes in them. Keeping in mind the limitations of the modified cash basis of accounting, you can think of the District's net cash position—the difference between assets and liabilities—as one way to measure the District's financial health or financial position. Over time, increases or decreases in the District's net cash position are one indicator of whether its financial health is improving or deteriorating. You will need to consider other nonfinancial factors, however, such as changes in the District's property tax base and the condition of the District's infrastructure, to assess the overall health of the District.

In the Statement of Net Cash Position and the Statement of Activities Arising from Cash Transactions, the District has one type of activity:

Government Activities - The District's basic services are reported here, including the general administration and capital projects. Property taxes, state aids, and state and federal grants finance most of these activities.

The Fund Financial Statements

The fund financial statements begin on page 17 and provide detailed information about the most significant funds. Some funds are required to be established by state law and by bond covenants.

However, the Board of Managers establishes certain other funds to help it control and manage money for particular purposes or to show that it is meeting legal responsibilities for using certain taxes, grants, and other money. The District's two kinds of funds—governmental and fiduciary—use different accounting approaches.

Governmental funds— Most of the District's basic services are reported as governmental funds, which focus on how money flows into and out of those funds and the balances left at year-end that are available for spending. These funds report the acquisition of capital assets and payments for debt principal as a detailed short-term view of the District's general government operations and the basic services it provides. Governmental fund information helps you to determine (through a review of changes to fund balance) whether there are more or fewer financial resources that can be spent in the near future to finance the District's programs.

The District considers the General Fund, the Special Revenue Fund, and the Capital Project Fund as significant or major governmental funds. There are no other funds.

Fiduciary funds— These fund types are often used to account for assets that are held in a trustee or fiduciary capacity such as pension plan assets, assets held per trust agreements, and similar arrangements.

A FINANCIAL ANALYSIS OF THE DISTRICT AS A WHOLE

Net Cash Position

The District's combined government-wide Net Position, resulting from modified cash basis transactions decreased by \$2,328,036 between fiscal years 2020 and 2019. As noted earlier, net position - modified cash basis may serve over time as a useful indicator of a government's financial position. In the case of Red Lake Watershed District, assets exceeded liabilities by \$20,076,136 at December 31, 2020, which is a decrease of \$2,328,036 over the year ended December 31, 2019; which is more than a 10.39% decrease over the prior year.

A portion of Red Lake Watershed District's net position (\$17,856,636 or 88.94%) reflects its investment in capital assets. Red Lake Watershed District uses these capital assets to provide services to citizens; consequently, these are not available for future spending.

A portion of Red Lake Watershed District's net position (\$655,399) reflects a portion of net position that is restricted for ditch maintenance.

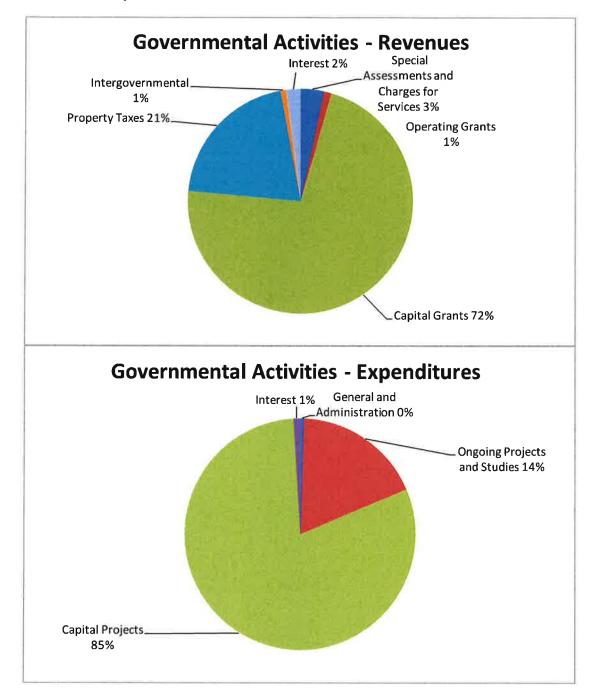
	Govern	mental	
	Activ	vities	Change
	2020	2019	19-20
ASSETS			
Total Current Assets	\$ 2,219,500	\$ 7,399,653	\$ (5,180,153)
Net Capital Assets	17,856,636	15,004,519	2,852,117
Total Assets	<u>\$ 20,076,136</u>	<u>\$ 22,404,172</u>	<u>\$ (2,328,036</u>)
Net Position	<u>\$ 20,076,136</u>	\$22,404,172	<u>\$ (2,328,036</u>)

Changes in Net Cash Position

For the years ended December 31, 2020 and 2019, Net Position of the primary government (resulting from modified cash basis transaction) changed as follows:

	Govern	mental	
	Activ	vities	Change
	2020	2019	19-20
Revenues			
Program Revenues			
Special Assessments and Charges			
for Services	\$ 264,834	\$ 2,570,200	\$ (2,305,366)
Operating Grants	94,783	16,000	78,783
Capital Grants	5,755,540	468,487	5,287,053
General Revenues			
Property Taxes	1,647,099	2,005,618	(358,519)
Intergovernmental	70,467	94,095	(23,628)
Interest	166,300	200,099	(33,799)
Total Revenues	7,999,023	5,354,499	2,644,524
Expenses			
General and Administration	46,816	108,749	(61,933)
Ongoing Projects and Studies	1,881,236	436,769	1,444,467
Capital Projects	8,298,524	2,365,454	5,933,070
Allocated Interest	100,483	85,365	15,118
Total Expenses	10,327,059	2,996,337	7,330,722
Decrease in Net Position	(2,328,036)	2,358,162	(4,686,198)
Net Position - January 1	22,404,172	20,046,010	2,358,162
Net Position - December 31	\$ 20,076,136	\$22,404,172	<u>\$ (2,328,036</u>)

Below are specific graphs which provide comparisons of the governmental activities revenues and expenditures for the year ended December 31, 2020:



Governmental Activities

To aid in the understanding of the Statement of Activities Arising from Cash Transactions on page 16, some additional explanation is given. Of particular interest is the format that is significantly different from a typical Statement of Revenues, Expenses, and Changes in Fund Balance. You will notice that expenses are listed in the first column, with revenues from that particular program reported to the right. The result is a Net (Expense)/Revenue. This type of format highlights the relative financial burden of each of the functions on the District's taxpayers. It also identifies how much each function draws from the general revenues are reported as general. It is important to note that all taxes are classified as general revenue, even if restricted for a specific purpose.

A FINANCIAL ANALYSIS OF THE DISTRICT'S FUNDS

General Fund Budgetary Highlights

For the year ended December 31, 2020, General Fund expenditures were \$94,803 under final budget. The budget was not amended during the year.

CAPITAL ASSET AND DEBT ADMINISTRATION

Capital Assets—Modified Cash Basis

At December 31, 2020, the District had approximately \$17,856,636 (net of accumulated depreciation) invested in capital assets. This investment in capital assets consists of building, equipment, and infrastructure assets necessary for the District to carryout watershed and conservation management within its service area.

		2020		2019
	Cost	Accumulated Depreciation	Cost - Less Accumulated Depreciation	Cost - Less Accumulated Depreciation
Building and Improvements	\$ 775,594	\$ 364,322	\$ 411,272	\$ 433,778
Infrastructure Improvements	13,134,433	4,364,279	8,770,154	8,739,823
Engineering Equipment	413,594	363,518	50,076	59,078
Office Equipment	165,696	126,791	38,905	39,300
Land and Permanent Easements	4,125,776		4,125,776	3,726,959
Construction in Progress	4,460,453		4,460,453	2,005,581
	\$ 23,075,546	\$ 5,218,910	\$ 17,856,636	\$ 15,004,519

ECONOMIC FACTORS AND NEXT YEAR'S BUDGET

As noted below, construction will begin on several projects as well as work on several water quality grants, flow through-grants, cooperative projects and grants with other agencies.

OTHER ITEMS OF INTEREST

Water Quality Projects

Water Quality grants from the State of Minnesota and Minnesota Pollution Control Agency for Surface Water Assessment Grants, Watershed Assessment Projects (watershed based TMDL), are ongoing for Clearwater River, Red Lake River, Thief River, and Grand Marais Creek. Expenses over and above the grants are expended from the Capital Projects Fund.

Pine Lake Watershed

Red Lake Watershed District entered into a grant agreement with the Natural Resource Conservation Service for the study of projects which qualify for the Regional Conservation Partnership Programs (RCPP). The grant for the Pine Lake Watershed funded 70% of the cost of the study, not to exceed \$500,000, which included a study for the completion of a Watershed Protection Plan. Development of the plan continued into 2018 but due to various concerns with permitting agencies and costs associated with delays in moving forward, all funds earmarked for the plan were spent without a final plan being developed. It was estimated that an additional \$200,000 was needed to complete the plan. The District staff and consultant met with the Red River Retention Authority requesting additional cost share but was denied. The Board directed staff to gather additional information from the permitting agencies to determine if a final plan could be completed and what timeline it would take.

After various hurdles were presented by the Minnesota Department of Natural Resources concerning permitting the proposed Pine Lake Watershed Project the District had been working on over the past two years, the Red Lake Watershed District Board of Managers made a request to the Natural Resource Conservation Service to move forward with a close-out agreement for this project thus canceling the agreement. In August of 2019, the RLWD filed all the paperwork with the NRCS to close out the account. On May 18, 2020, the RLWD received notification from the NRCS that all terms and conditions of the agreement had been met, and that they officially have closed out of the agreement.

As part of the work that was completed on the above-mentioned agreement, the District continued to work with the Minnesota Department of Natural Resources to find common ground in developing a project that would not only fit in the permitting guidelines of the DNR, but also accomplish some of the goals listed in the study which was completed. In 2021, the District hopes to complete final plans and specifications for this project, solicit bids and start construction on a project which includes replacing the outlet structure of Pine Lake.

Red Lake River One Watershed One Plan (1W1P)

Red Lake Watershed District and local partners entered into a grant agreement with the Board of Water and Soil Resources (BWSR) to complete a Pilot Project referred to the public as "*Red Lake River One Watershed One Plan*" (*RLR1W1P*). The grant, administered by Pennington Soil and Water Conservation District in the amount of \$127,266, was for the development of a comprehensive ten-year plan for the Red Lake River Watershed. The planning and writing of the grant were completed in 2016 with final approval by the BWSR Board in July of 2017. In 2018, funding through the BWSR Clean Water Fund in the amount of \$677,551 was awarded to this planning region to complete various projects identified in the workplan approved by the BWSR. It should be noted at the request of the Policy Committee formed to oversee the implementation of the plan, Red Lake Watershed District was appointed as the fiscal agent for the implementation of the plan. Implementation of the funds dispersed in the 2018 workplan started in 2019 and continued into 2020 with 50% of the funds being spent. In December 2020, Reconciliation of the of the grant was initiated by the Board and Water Resources due to the expenditures of over 50% of

the grant proceeds. The reconciliation for this portion of the 2018 grant is expected to be completed in early 2021. In 2020, another workplan was developed for the RLR 1W1P planning region which resulted in an additional \$1,0771,149 being appropriated to the RLR1W1P through the Board of Water and Soil Resources Watershed Based Funding. It should also be noted at the request of the Policy Committee formed to oversee the implementation of the 2020 plan, Red Lake Watershed District was appointed as the fiscal agent for the implementation of the plan. All projects identified in the 2018 work plan must be completed by December 31, 2021 and all funding identified in the 2020 work plan must be completed by December 31, 2022.

Thief River One Watershed One Plan (1W1P)

Red Lake Watershed District and local partners entered into a grant agreement with the Board of Water and Soil Resources (BWSR) to complete a Comprehensive Watershed Management Plan for the Thief River Watershed referred to the public as "*Thief River One Watershed One Plan*" (*TR1W1P*). The memorandum of agreement was signed by all partners in March of 2017 with planning process starting in late 2017. The draft plan was completed late 2019 with final approval by the Board of Water and Soil Resources in early 2020. The Red Lake Watershed District acted as the fiscal agent for the grant approved by BWSR in the amount of \$254,680 which was used for the development of the plan. In June of 2020, the Thief River 1W1P Policy Committee entered into a \$529,892 grant agreement with the Board of Water and Soil Resource to complete water quality projects in this planning region. The Red Lake Watershed District is acting as the fiscal agent for the implementation phase grant as well. All projects identified in the work plan must be completed by the expiration date of the grant which is December 31, 2022.

Black River Impoundment

Red Lake Watershed District approved by motion to proceed with the investigation of developing a flood damage reduction project referred to as the Black River Impoundment. In late 2016, the RLWD entered into agreements with three landowners and preliminary engineering was ordered. In June of 2017, options with landowners were exercised with land purchases and easements completed. In 2018, final engineering was completed and permitting was started along with an investigation of creating Wetland Banking credits within the template of the proposed project. In early 2018, the District was informed that no State funding was earmarked for this project. The Board of Managers decided that even though no funding was obtained, the RLWD would proceed with exercising the step submittals to the Red River Watershed Management Board to secure their funding for the project. The Board also elected to proceed with a public hearing which was held August 8, 2018. In 2019 the District, with the assistance of a Houston Engineering Wetland Specialist, continued with the permitting application process with Wetland Conservation Act staff as well as United States Army Corps of Engineers to review wetland impacts to the project. After nearly two years of meetings and review, the District completed an application for permitting wetland impacts for the project.

In 2020 all permits were received, and a funding package was approved between the Red River Watershed Management Board and the RLWD. Bids were let with RJ Zavoral & Sons being awarded the low bid in the amount of \$4,374,457.66. Construction started on the project in October of 2020 and will continue into 2021.

Thief River Falls Westside Flood Damage Reduction Project

Late 2017, the Red Lake Watershed District was petitioned by the City of Thief River Falls and Pennington County to investigate the drainage issues along the westside of the City. HDR Engineering, Inc. was hired to complete an analysis for the "Thief River Falls Westside Flood Damage Reduction Project". In 2018, the District held various landowner meetings as well as coordination with the City of Thief River Falls, Pennington County and Minnesota Department of Transportation to complete a preliminary design for the proposed project. The District officially

labeled this project "Thief River Falls Westside Flood Damage Reduction Project No. 178." On September 8, 2018, the District signed a grant agreement with the State of Minnesota in the amount of \$1,500,000 to assist with 50% of the cost for this project. Other various state and local funding partners are assisting in the financing of this project.

On May 23, 2019, the public hearing was held for this project. Upon completion of the hearing, the Board of Managers for the Red Lake Watershed District approved moving forward with the project but refrained assessing Water Management charges for the project until additional information could be gathered. On June 13, 2019, the District held a continuation hearing to establish charges for the Water Management District. As a result of the hearing and the fact an appraiser's report for damages had not been completed by the consultant hired by the District, final determination for damages could not be had. On July 11, 2019, a continuation hearing was once again held and final damages and fees were discussed. On September 26, 2019, the final order determining and awarding damages for the establishment of The Thief River Falls Westside Flood Damage Project, RLWD Project #178 was approved by the RLWD Board of Managers.

Advertisement for bids was completed with low bid being awarded to RJ Zavoral & Sons in the amount of \$6,384,732.48. Construction was substantially completed in the summer and fall of 2020 with minor construction still to be completed in 2021.

Agassiz National Wildlife Refuge Partnership Grant

In March of 2018, the Red Lake Watershed District and Agassiz National Wildlife Refuge applied for and received a \$242,000 Minnesota Department of Natural Resources (MnDNR) Conservation Partnership Grant. This grant will assist Agassiz National Wildlife Refuge in completing a three-phase project, designed to establish and enhance native wildlife habitat and increase biodiversity in portions of the refuge. Phase I of the grant, which included cattail spraying to approximately 1,700 acres of wetland complex, was completed in August of 2018. Phase II which included the rehabilitation of the Thief Bay Water Control Structure was completed in September of 2018. Phase III of the project involved replacement of the Arches Water Control Structure/Culverts along one of the ditch branches responsible for significant water movement through the refuge. Due to abnormally large rainfall events in late 2019, the completion of the Fall 2020 with final inspection of the project to occur in the spring/summer of 2021 along with the finalization of the grant.

Agassiz National Wildlife Refuge Partnership Grant

On February 26, 2019, a Conservation Legacy Grant in the amount of \$50,000 was executed on the behalf of Agassiz National Wildlife Refuge, for the removal of sediment in the outlet channel of Agassiz Pool which is commonly known as Judicial Ditch #11 Main Branch. This project was intended to be completed late fall of 2019 but due to abnormal rainfall events, this project was extended to late fall of 2020. Project was completed in 2020 and the grant has been closed.

Legal Drainage Petitions

It should also be noted that in 2017 the District received two legal drainage petitions in Polk County. One petition was for the establishment of a public drainage system referred to as Red Lake Watershed District Ditch #16, Project No. 177 and the other petition was for the improvement to Polk County Ditch #39, Project No. 179. In 2018, a preliminary hearing was held on Project No. 177 at which time viewers were appointed. On April 4, 2019, the final hearing for this project was held. On April 11, 2019, the Detailed Findings of Facts and Order was approved by the Board of Managers. On June 20, 2019 Notice to Proceed was issued to Burski Excavating, Inc. for their bid in the amount of \$1,454,118.40. Prior to awarding the contract it was brought to the District's attention that there was an error in the advertising of bids which lead the District and Burski Excavating to reach a settlement agreement in the amount of \$118,078.30, thus changing the

awarded bid to \$1,572,196.70. Due to permitting delays and large rainfall events in late September of 2019, start of construction on this project was moved out to late spring 2020 with completion listed date listed in the contract also being extended. Construction started in the spring of 2020 and was substantially completed very late fall of 2020. It is the expectation of the District that the project will be completed late spring to early summer 2021.

April 11, 2019 a Preliminary Hearing for the Improvement of Polk County Ditch #39, RLWD Ditch No. 17, Project 179, was held. Upon completion of the hearing, the Board of Managers by motion, approved moving forward with the appointment of viewers and instructed the engineer to proceed with the final detailed survey report. Due to COVID pandemic, final hearing was delayed until July 24, 2020. Upon hearing testimony, the Board of Manager passed a resolution to move forward with construction of the project. On August 21, 2020, a Notice of Appeal of Order was presented to Michelle Cote, Polk County Taxpayer Service Center. To date the appeal is being reviewed for legal legitimacy and the District is waiting for the results prior to proceeding with construction. It is the hope of the District that a ruling will be forthcoming by summer of 2021.

Burnham Creek Wildlife Habitat Project

During the summer of 2019, the District was contacted by the Minnesota Department of Natural Resource Wildlife staff concerning the outlet structure for the Burnham Creek Wildlife Habitat project which was part of a multi-purpose flood control project completed in 1988 known as Burnham Creek BR6 Impoundment, Project 43A. It was brought to the Districts attention that the outlet structure had was in need of repair. Per the agreement on file, it was stated that RLWD and the MnDNR are jointly responsible for maintenance and repair of the structure. In August of 2019, the RLWD and the MnDNR applied for a grant for the replacement of the outlet structure, through the MnDNR Division of Fish and Wildlife Conservation Partners Legacy Grant. On December 17, 2019, the District was informed that a grant in the amount of \$168,420 was awarded to this project. In 2020, bids were let and the contract was awarded to Swingen Construction Company in the amount of \$148,400. Construction started in late fall of 2020 with completion date of November 5, 2020. Due to extremely cold conditions and problems with delivery of steel for the structure, it was determined that the best alternative was to suspend construction until spring of 2021. It is anticipated that the project will be completed in late spring or early summer of 2021.

Thief River Falls Oxbow Restoration and Stormwater Treatment Project

At their meeting held June 11, 2020, the City of Thief River Falls requested to the RLWD Board of Managers to partner with them to apply for a Clean Water Fund (CWF) Grant which would assist them in restoring existing oxbow located within the city of Thief River Falls. Restoration of the oxbow would improve water quality and phosphorus and chloride reduction with the installation of a sediment pond. At their meeting held October 18, 2020, the RLWD Board of Managers authorized President Nelson, the authority to sign the RRWMB Water Quality Program Grant Agreement for the Thief River Falls Oxbow Project, RLWD Project No. 46Q. In late December 2020, the RLWD was informed that they were approved for a grant in the amount of \$250,000 through a competitive grant from the 2021 Clean Water Funds. It is the hope of the District and the City of Thief River Falls that this project will be bid and constructed in the summer/fall of 2021.

CONTACTING THE DISTRICT'S FINANCIAL MANAGEMENT

This financial report is designed to provide a general overview of Red Lake Watershed District's finances for all those with an interest in the government's finances. Questions concerning any of the information provided in this report or requests for additional financial information should be addressed to the Red Lake Watershed District, 1000 Pennington Avenue South, Thief River Falls, Minnesota 56701.

BASIC FINANCIAL STATEMENTS

RED LAKE WATERSHED DISTRICT STATEMENT OF NET CASH POSITION DECEMBER 31, 2020

	-	Total
Assets		
Current Assets:		
Petty Cash	\$	100
Pooled Cash and Investments	·	2,219,400
Total Current Assets	_	2,219,500
Capital Assets:		
Property and Equipment		23,075,546
Less: Accumulated Depreciation		(5,218,910)
Net Capital Assets	5	17,856,636
Total Assets Net Position	3	20,076,136
Investment in Capital Assets		17,856,636
Restricted for Ditch Maintenance		655,399
Unrestricted	-	1,564,101
Total Net Position	\$	20,076,136

RED LAKE WATERSHED DISTRICT	STATEMENT OF ACTIVITIES ARISING FROM CASH TRANSACTIONS	FOR THE YEAR ENDED DECEMBER 31, 2020
-----------------------------	--	--------------------------------------

Tax Levies	\$	1,647,099
Intergovernmental (not restricted to specific programs)		
State MV and Disparity Reduction Credits		70,467
Allocated Interest		166,300
Total General Receipts		1,883,866
Change in Net Position		(2,328,036)
Net Position - Beginning		22,404,172
Net Position - Ending	ю	20,076,136

RED LAKE WATERSHED DISTRICT STATEMENT OF BALANCES ARISING FROM CASH TRANSACTIONS – GOVERNMENTAL FUNDS DECEMBER 31, 2020

ASSETS		General Fund	Spec	Special Revenue Fund	ຮື	Capital Project Fund	Total	Total Governmental Funds
Petty Cash Pooled Cash and Investments	ŝ	100 209,138	ь	- 655,399	\$	1,354,863	ŝ	100 2,219,400
Total Assets	ы	209,238	ю	655,399	69	1,354,863	φ	2,219,500
Fund Balances: Restricted for Ditch Maintenance Committed for Capital Projects Unassigned	6 9	209,238	\$	655,399 - -	\$	- 1,354,863 -	ы	655,399 1,354,863 209,238
Total Fund Balances	ŝ	209,238	ы	655,399	ŝ	1,354,863	ŝ	2,219,500

Amounts reported from governmental activities in the Statement of Net Cash Position are different because:

Total Fund Balance per Statement of Balances Arising from Cash Transactions, from above	Ф	2,219,500
When capital assets (land, building, equipment and infrastructure) that are to be used in governmental activities are purchased or constructed, the cost of those assets are reported as expenditures in governmental funds. However, the statement of net cash position includes those capital assets among the assets of the District as a whole.		
Cost of Capital Assets Accumulated Depreciation		23,075,546 (5,218,910)
Total Net Position	ы	20,076,136

RED LAKE WATERSHED DISTRICT STATEMENT OF CASH RECEIPTS, DISBURSEMENTS, AND CHANGES IN CASH FUND BALANCES – GOVERNMENTAL FUNDS FOR THE YEAR ENDED DECEMBER 31, 2020

Capital Project Total Governmental Fund Funds	\$ 1,547,099 \$ 1,647,099 178,722	2,322,707 2,353,730 3,503,300 3,503,300	84,772 86,112 136,149 166,300	7,594,027 7,999,023	- 46,816 - 1,881,236 11,150,641 11,150,641 93,982 100,483		\$ 1,354,863 \$ 2,219,500
Special Revenue Fund	\$ 178,722	63,760 31,023	23,138	296,643	1,881,236 2,080	1,883,316 (1,586,673)	\$ 655,399
General Fund	\$ 100,000	K D E	1,340 7,013	108,353	46,816 - 4,421	51,237 57,116	\$ 209,238
RECEIPTS	Property Taxes Special Assessments	riteriguerininental. Federal State Local Other	Miscellaneous Allocated Interest	Total Receipts	<u>DISBURSEMENTS</u> General and Administrative Ongoing Projects and Studies Capital Projects Allocated Interest	Total Disbursements Net Change in Fund Balances	FUND BALANCE DECEMBER 31

See Notes to the Basic Financial Statements

-18

RED LAKE WATERSHED DISTRICT RECONCILIATION OF CHANGES IN FUND BALANCES OF GOVERNMENTAL FUNDS TO THE STATEMENT OF ACTIVITIES FOR THE YEAR ENDED DECEMBER 31, 2020

Net Change in Fund Balances - Total Governmental Funds	\$	(5,180,153)
Governmental funds report capital outlay as expenditures, while governmental activities report depreciation expense allocating those expenditures over the life of the asset:		
Capital Additions Less Net Book Value of Assets Disposed		3,410,827
Depreciation Expense	-	(558,710)
Change in Net Position - Governmental Activities	\$	(2,328,036)

RED LAKE WATERSHED DISTRICT STATEMENT OF ASSETS AND LIABILITIES – FIDUCIARY FUNDS DECEMBER 31, 2020

ASSETS	Custodial Fund		
Cash	\$		
Total Assets	\$		
LIABILITIES AND FUND BALANCES	5		
Due To Red River Watershed Management Board	\$		
Total Liabilities	\$		

RED LAKE WATERSHED DISTRICT STATEMENT OF CHANGES IN NET CASH POSITION – FIDUCIARY FUNDS FOR THE YEAR ENDED DECEMBER 31, 2020

ADDITIONS	C	ustodial Fund
Property Taxes		
Beltrami County	\$	99,654
Clearwater County		225,119
Itasca County		845
Koochiching County		11,235
Mahnomen County		2,085
Marshall County		63,731
Pennington County		290,517
Polk County		717,102
Red Lake County		136,675
Roseau County State - MV		137
State - INV	3	65,911
TOTAL ADDITIONS	-	1,613,011
DEDUCTIONS		
Red River Watershed Management Board		1,613,011
TOTAL DEDUCTIONS		1,613,011
CHANGE IN NET POSITION		
NET POSITION - BEGINNING	-	
NET POSITION - ENDING	\$	

NOTE 1 SUMMARY OF SIGNIFICANT ACCOUNTING POLICIES

The Red Lake Watershed District, (the "District"), was established under the Minnesota Watershed Act as an agency of the State of Minnesota. The purpose of the District is to carry out conservation of the natural resources of the State of Minnesota through land utilization, flood control, and other needs, upon sound scientific principles for the protection of the public health and welfare and the provident use of natural resources. The District serves an area in Northwestern Minnesota and includes all of Red Lake County and parts of the following counties: Beltrami, Clearwater, Itasca, Koochiching, Mahnomen, Marshall, Pennington, Polk, and Roseau. The District is governed by the Board of Managers, which is composed of seven members appointed by the county boards in accordance with Minnesota Statutes.

As discussed further in Note 1C, these financial statements are presented on a modified cash basis of accounting. This basis of accounting differs from accounting principles generally accepted in the United States of America (GAAP). Generally accepted accounting principles include all relevant Governmental Accounting Standards Board (GASB) pronouncements.

A. FINANCIAL REPORTING ENTITY

The financial statements of the District include all organizations, funds and account groups over which the District's Board exercises significant influence over and, or is financially accountable for organizations for which the nature and significance of their relationship with the District is such that exclusion would cause the Red Lake Watershed District's financial statements to be misleading. In addition, there are no component units as defined in Governmental Accounting Standards Board Statement 61 which are included in the District's reporting entity.

B. BASIS OF PRESENTATION

GOVERNMENT-WIDE FINANCIAL STATEMENTS

The Statement of Net Cash Position and Statement of Activities Arising from Cash Transactions display information about the reporting government as a whole. They include all funds of the reporting entity except for fiduciary funds. The statements distinguish between governmental and business-type activities. The District has only governmental activities which are generally financed through taxes, intergovernmental revenues, and other non-exchange revenues; because of this, all of the District's activities are reported as governmental activities.

FUND FINANCIAL STATEMENTS

Fund financial statements of the reporting entity are organized into funds, each of which is considered to be a separate accounting entity. Each fund is accounted for by providing a separate set of self-balancing accounts that constitutes its assets, liabilities, fund equity, revenues, and expenditures/expenses. Funds are typically organized into three major categories: governmental, fiduciary and proprietary. The District currently has no proprietary funds.

An emphasis is placed on major funds within the governmental categories. A fund is considered major if it is the primary operating fund of the District or meets the following criteria:

- a. Total assets, liabilities, revenues, or expenditures/expenses of the individual governmental or enterprise fund are at least 10% of the corresponding total for all funds of that category or type, AND
- b. Total assets, liabilities, revenues, or expenditures/expenses of the individual governmental fund or enterprise fund are at least 5% of the corresponding total for all governmental and enterprise funds combined.

The funds of the financial reporting entity are described below and are all considered major programs for financial statement purposes.

Governmental Funds

General Fund

The General Fund is the primary operating fund of the District and always classified as a major fund. It is used to account for all activities except those legally or administratively required to be accounted for in other funds.

Special Revenue Fund

The special revenue fund is used to account for the proceeds of specific revenue sources (other than capital projects) where the expenditures are legally restricted for purposes specified in the grant or project agreements. The reporting entity includes the special revenue fund as a major fund.

Capital Projects Fund

The Capital Projects Fund is used to account for resources committed for the acquisition, construction and maintenance of specific capital projects or items. The reporting entity includes the capital projects fund as a major fund.

Fiduciary Funds

Custodial Fund

The reporting entity includes one custodial fund and does not involve the measurement of results of operations. The custodial fund is as follows:

<u>Fund</u>

Red River Water Management Board

Brief Description

Property Taxes are levied by the District on behalf of the Board and submitted to the Management Board.

C. MEASUREMENT FOCUS AND BASIS OF ACCOUNTING

Measurement focus is a term used to describe "how" transactions are recorded within the various financial statements. Basis of accounting refers to "when" transactions are recorded regardless of the measurement focus applied.

MEASUREMENT FOCUS

In the government-wide Statement of Net Cash Position and Statement of Activities Arising from Cash Transactions, governmental activities are presented using the economic resources measurement focus, within the limitations of the modified cash basis of accounting as defined below.

In the fund financial statements, the "current financial resources" measurement focus or the "economic resources" measurement focus, as applied to the modified cash basis of accounting, is used as appropriate.

All governmental funds and the custodial fund utilize a "current financial resources" measurement focus. Only current financial assets and liabilities are generally included on their balance sheets. Their operating statements present sources and uses of available spendable financial resources during a given period. These funds use fund balance as their measure of available spendable financial resources at the end of the period.

BASIS OF ACCOUNTING

In the government-wide Statement of Net Cash Position and Statement of Activities Arising from Cash Transactions and the fund financial statements, governmental activities are presented using a modified cash basis of accounting. This basis recognized assets, liabilities, net position/fund equity, revenues, and expenditures/expenses when they result from cash transactions with the provisions for capital assets, deferred inflows of resources, deferred outflows of resources, and debt and depreciation in the government wide statements. This basis is a comprehensive basis of accounting other than accounting principles generally accepted in the United States of America.

If the District utilized the basis of accounting recognized as generally accepted, the fund financial statements for governmental funds would use the modified accrual basis of accounting. All government-wide financials would be presented on the accrual basis of accounting.

D. ASSETS, LIABILITIES, AND EQUITY

CASH AND CASH EQUIVALENTS

For the purpose of financial reporting, "cash and cash equivalents" includes all demand and savings accounts and certificates of deposit or short-term investments with an original maturity of one year or less. Cash balances from all funds are pooled and invested to the extent available in authorized investments authorized by Minnesota statutes. Earnings from such investments are allocated to the respective funds on the basis of average cash balance participation by each fund. Funds with deficit averages are charged with the investment earnings lost in financing the deficits.

CAPITAL ASSETS

The District's modified cash basis of accounting reports capital assets resulting from cash transactions and reports depreciation where appropriate.

All capital assets are valued at historical cost, or if donated, recorded at its acquisition value. Infrastructure assets acquired prior to January 1, 2004 are not capitalized, but subsequent acquisitions are recorded at cost. Costs associated with infrastructure on property not owned by the District are immediately expensed.

In the government-wide financial statements, capital assets arising from cash transactions are accounted for as an expense in the Statement of Net Cash Position, with accumulated depreciation reflected in the Statement of Net Cash Position. Depreciation is provided over the assets' estimated useful lives using the straight-line method of depreciation. Capitalization thresholds of \$500 for equipment and building improvements of \$10,000 for infrastructure are used to report capital assets. Estimated useful lives being used are summarized below:

Building and Improvements	19-40 years
Equipment, Furniture	-
and Fixtures	3-15 years

In governmental fund financial statements, capital assets arising from cash transactions acquired for use in governmental fund operations are accounted for as capital outlay expenditures of the governmental fund upon acquisition.

DEFERRED OUTFLOWS/INFLOWS OF RESOURCES

In addition to assets, the statement of net cash position will sometimes report a separate section for deferred outflows of resources. This separate financial statement element, deferred outflows of resources, represents a consumption of net position that applies to a future period(s) and so will not be recognized as an outflow of resource (expense/expenditure) until then. In addition to liabilities, the statement of net cash position will sometimes report a separate section for deferred inflows of resources. This separate financial statement element, *deferred inflows of resources*, represents an acquisition of net position that applies to a future period(s) and so will *not* be recognized as an inflow of resources (revenue) until that time. The District does not have any items that qualify for reporting in these categories.

LONG-TERM DEBT

All long-term debt arising from cash transactions to be repaid from governmental fund resources is reported as a liability only in the government-wide statements.

Long-term debt arising from cash basis transactions of governmental funds is not reported as liabilities in the fund financial statements. The debt proceeds are reported as other financing sources and the payment of principal and interest are reported as expenditures.

Currently the District does not have long-term debt.

COMPENSATED ABSENCES

Full-time employees starting on the date of employment will accrue 80 hours per year of vacation for the first five years of employment. During the next five years of employment, an employee accrues 120 hours per year, after ten years of employment but less than twenty, an employee accrues 160 hours per year of vacation, and after 20 years of employment an employee accrues 200. Qualifying part-time employees are entitled to vacation based on the percentage of hours worked per pay period. The maximum accumulation of vacation leave is 200 hours. Unused vacation leave is paid only upon termination of employment.

Full-time employees employed with the District accrue eight hours of sick leave per month. Parttime employees who have worked 60% of the time for a period of nine months shall be entitled to sick leave based on the percentage of hours worked per pay period. The maximum accumulation of sick leave is 400 hours and does not vest upon termination of employment. As of January 1, 2014, half of the employee's remaining sick leave will be paid at the employee's current hourly rate to the employee upon retirement. If the employee quits or is terminated for any reason, no payment shall be made to the employee. District Office shall maintain leave records by posting leave earned and taken, and calculating a current balance for each employee. There will be no payment in lieu of sick leave, except when retirement of employment occurs. No vested or accumulated liability has been recorded for accumulated compensated absences.

PENSIONS

Plan contributions are recognized as of employer payroll paid dates and benefit payments and refunds are recognized when due and payable in accordance with the benefit terms. Investments are reported at fair value.

EQUITY

Government-Wide Statements

Equity is classified as Net Position and displayed in three components:

- a. <u>Restricted Net Position</u> Consists of Net Position with constraints placed on the use either by (1) external groups such as creditors, grantors, contributors, or laws and regulations of other governments; or (2) law through constitutional provisions or enabling legislation.
- b. <u>Unrestricted Net Position</u> All other Net Position that does not meet the definition of "restricted" or "invested in capital assets, net of related debt."
- c. <u>Investment in Capital Assets</u> Consists of capital assets including restricted capital assets, net of accumulated depreciation.

It is the District's policy to first use restricted Net Position prior to the use of unrestricted Net Position when an expense is incurred for purposes for which both restricted and unrestricted Net Position are available.

EQUITY CLASSIFICATION

Fund Financial Statements

Governmental fund equity is classified as fund balance.

E. REVENUES, EXPENDITURES AND EXPENSES

PROGRAM REVENUES

In the Statement of Activities Arising from Cash Transactions, modified cash basis revenues that are derived directly from each activity or from parties outside the District's taxpayers are reported as program revenues. The District has the following program revenues: direct project cost reimbursements and project special assessments, rental income and operating and capital grants specific to projects. All other governmental revenues are reported as general revenue. All taxes are classified as general revenue even if restricted for a specific purpose.

F. USE OF ESTIMATES

The preparation of financial statements in conformity with the other comprehensive basis of accounting (OCBOA) used by the District required management to make estimates and assumptions that affect certain reported amounts and disclosures. Accordingly, actual results could differ from those estimates.

G. FUND BALANCE CLASSIFICATIONS

In the fund financial statements, governmental funds report fund balance in classifications that disclose constraints for which amounts in those funds can be spent. These classifications are as follows:

Nonspendable – consists of amounts that are not in spendable form, such as inventory and prepaid items.

Restricted – consists of amounts related to externally imposed constraints established by creditors, grantors or contributors; or constraints imposed by state statutory provisions.

Committed – consists of internally imposed constraints. These constraints are established by the Board of Managers.

Assigned – consists of internally imposed constraints. These constraints reflect specific purpose for which it is the District's intended use. These constraints are established by the Board of Managers and/or management.

Unassigned – is the residual classification for the general fund and also reflects negative residual amounts in other funds.

When both restricted and unrestricted resources are available for use, it is the District's policy to first use restricted resources, and then use unrestricted resources as they are needed.

When committed, assigned or unassigned resources are available for use, it is the District's policy to use resources in the following order; 1) committed, 2) assigned and 3) unassigned.

INTERFUND BALANCES

In the process of aggregating the fund information for the government-wide Statement of Net Cash Position and Statement of Activities Arising from Cash Transactions, some amounts reported as interfund activity and balances in the fund financial statements have been eliminated or reclassified.

H. NET POSITION

Net position represents the difference between (a) assets and deferred outflows of resources and (b) liabilities and deferred inflows of resources in the District's financial statements. Net investment in capital assets consists of capital assets, net of accumulated depreciation, reduced by the outstanding balances of any long-term debt attributable to the acquisition, construction, or improvement of those assets. Restricted net position consists of restricted assets reduced by liabilities and deferred inflows of resources related to those assets. Unrestricted net position is the net amount of assets, deferred outflows of resources, liabilities, and deferred inflows of resources that are not included in the determination of net investment in capital assets or the restricted component of net position.

NOTE 2 STEWARDSHIP, COMPLIANCE AND ACCOUNTABILITY

By its nature as a local government unit, the District is subject to various federal, state, and local laws and contractual regulations. There are no instances of noncompliance that are considered material to the financial statements.

NOTE 3 DETAIL NOTES-TRANSACTION CLASSES/ACCOUNTS

The District maintains a cash account at its depository bank. Investments are carried at fair value. The District considers Certificates of Deposit to be cash.

Interest Rate Risk

The District does not have a formal investment policy that limits investment maturities as a means of managing its exposure to fair value losses arising from increasing interest rates.

Credit Risk

The District may invest idle funds as authorized in Minnesota Statutes, as follows:

- a. Direct obligations or obligations guaranteed by the United States or its agencies.
- b. Shares of investment companies registered under the Federal Investment Company Act of 1940 and whose only investments are in securities described in (a) above.
- c. General obligations of the State of Minnesota or any of its municipalities.
- d. Bankers Acceptance of United States banks eligible for purchases by the Federal Reserve System.
- e. Commercial paper issued by United States corporations or their Canadian subsidiaries, of the highest quality, and maturing in 270 days or less.

- f. Repurchase or reverse repurchase agreements with banks that are members of the Federal Reserve System with capitalization exceeding \$10,000,000, a primary reporting dealer in U.S. government securities to the Federal Reserve Bank of New York, or certain Minnesota securities broker-dealers.
- g. Futures contracts sold under authority of Minnesota Statutes 471.56, Subd. 5.

The District has no investment policy that would further limit its investment choices.

Concentration of Credit Risk

The District places no limit on the amount the District may invest in any one issuer.

Custodial Credit Risk - Deposits

In accordance with Minnesota Statutes, the District maintains deposits at those depository banks authorized by the District's Board, all of which are members of the Federal Reserve System.

Minnesota Statutes require that all District deposits be protected by insurance, surety bond, or collateral. The market value of collateral pledged must equal 110% of the deposits not covered by insurance or bonds.

At December 31, 2020, the carrying amount of the District's deposits was \$2,219,500 and the bank balance was \$3,545,449. The bank balance was covered by Federal Depository Insurance and by collateral held by the District's agent in the District's name at December 31, 2020.

Related-Party Investments

As of December 31, 2020, the District held no related-party investments.

NOTE 4 PROPERTY TAXES

The District levies property taxes on property owners within the District, which becomes an enforceable lien as of January 1. Taxes are levied in September and are payable to counties on May 15 and October 15 (November 15 for farm property) of the following year. The District levies the tax, while the respective counties collect and remit the tax collections to the District. Property taxes are recognized when received from the counties under the modified cash basis of accounting.

The District also levies special assessments through the counties against property owners who obtain direct benefits from projects or property owners who request, through the petition process, to have a project undertaken. The special assessment collections are recorded in a manner similar to that for property taxes.

NOTE 5 DEFINED BENEFIT PENSION PLANS

Plan Description

All full-time and certain part-time employees of the Red Lake Watershed District are covered by defined benefit plans administered by the Public Employees Retirement Association of Minnesota (PERA). PERA administers the General Employees Retirement Plan (accounted for in the General Employees Fund), which is a cost-sharing, multiple-employer retirement plan. This plan is established and administered in accordance with Minnesota Statutes, Chapters 353 and 356.

General Employees Plan members belong to either the Coordinated Plan or the Basic Plan. Coordinated Plan members are covered by Social Security and Basic Plan members are not. All new members must participate in the Coordinated Plan.

PERA provides retirement benefits as well as disability benefits to members and survivor benefits upon death of eligible members. Benefits are established by state statute. Benefits for members of the General Employees Plan vest after five years of credited service.

Two methods are used to compute benefits for PERA's Coordinated Plan members. Members hired prior to July 1, 1989, receive the higher of Method 1 or Method 2 formulas. Only Method 2 is used for members hired after June 30, 1989. Under Method 1, the accrual rate for Coordinated members is 1.2% for each of the first 10 years of service and 1.7% for each additional year. The rates are 2.2% and 2.7%, respectively, for Basic members. Under Method 2, the accrual rate for Coordinated members is 1.7% for all years of service, and 2.7% for Basic members. For members hired prior to July 1, 1989 a full annuity is available when age plus years of service equal 90 and normal retirement age is 65. For members hired on or after July 1, 1989 normal retirement age is the age for unreduced Social Security benefits capped at 66.

For all General Employees Plan members hired prior to July 1, 1989 whose annuity is calculated using Method 1, a full annuity is available when age plus years of service equal 90. Method 2 provides for unreduced retirement benefits at age 65 for members first hired prior to July 1, 1989 or age 66 (the age for unreduced Social Security benefits), for those first hired on or after that date. Early retirement may begin at age 55 with an actuarial reduction (about six percent per year) for members retiring prior to full retirement age.

There are different types of annuities available to members upon retirement. A single-life annuity is a lifetime annuity that ceases upon the death of the retiree—no survivor annuity is payable. There are also various types of joint and survivor annuity options available which will be payable over joint lives. Members may also leave their contributions in the fund upon termination of public service in order to qualify for a deferred annuity at retirement age. Refunds of contributions are available at any time to members who leave public service before retirement benefits begin.

The benefit provisions stated in the preceding paragraphs of this section are current provisions and apply to active plan participants.

PERA issues a publicly available financial report that includes financial statements and required supplementary information for the General Employees Plan. That report may be obtained on the PERA's website at www.mnpera.org/about/financial/.

Funding Policy

Minnesota Statutes Chapter 353 sets the rates for employer and employee contributions. These statutes are established and amended by the state Legislature. The Red Lake Watershed District makes annual contributions to the pension plans equal to the amount required by state statutes. General Employees Basic Plan members and Coordinated Plan members were required to contribute 9.1 percent and 6.5 percent, respectively, of their annual covered salary in 2020. In 2020, the Red Lake Watershed District was required to contribute the following percentages of annual covered payroll: 11.78 percent for Basic Plan members, 7.5 percent for Coordinated Plan members. The Red Lake Watershed District's contributions to the General Employees Fund for the year ended December 31, 2020 was \$35,138.

NOTE 6 RISK MANAGEMENT

The District is exposed to various risks of loss related to torts; theft of, damage to, or destruction of assets; errors and omissions; injuries to employees; employees' health and life; and natural disasters. The District manages these various risks of loss with the purchase of insurance through commercial insurance providers. The District carries commercial insurance coverage on its commercial property and for liability, personal and advertising injury, non-owned auto and a miscellaneous floater.

Management believes such coverage is sufficient to preclude any significant uninsured losses to the District. Settled claims have not exceeded this insurance coverage in any of the past three fiscal years.

NOTE 7 CAPITAL ASSETS

Capital assets activity resulting from modified cash basis transactions for the year ended December 31, 2020 was as follows:

	Beginning						Ending
	Balance		Additions	Del	etions		Balance
Capital Assets							
Building and Improvements	\$ 775,5	94 \$.	\$	200	\$	775,594
Infrastructure Improvements	12,601,90	6	532,467				13,134,433
Engineering Equipment	438,30	53	12,435		37,204		413,594
Office Equipment	173,8	13	12,236		20,383		165,696
Land and Permanent Easements	3,726,9	59	398,817				4,125,776
Construction in Progress	2,005,58	31	2,454,872				4,460,453
Total	\$ 19,722,3)6 \$	3,410,827	\$	57,587	\$	23,075,546
	Beginning						Ending
	Balance		Additions	Del	etions		Balance
Accumulated Depreciation							
Building and Improvements	\$ 341,8 [,]	6 \$	22,506	\$		\$	364,322
Infrastructure Improvements	3,862,14	3	502,136		- -		4,364,279
Engineering Equipment	379,28	85	21,437		37,204		363,518
Office Equipment	134,54	3	12,631	-	20,383	~	126,791
Total	4,717,78	37	558,710	-	57,587		5,218,910
	\$ 15,004,5	9 \$	2,852,117	\$	×.,	\$	17,856,636

Depreciation expense of \$558,710 for the year ended December 31, 2020 is included in general and administrative program costs.

NOTE 8 OVERHEAD COST ALLOCATION

Overhead costs are allocated to all projects at 150% of direct salaries to projects. Overhead costs represent those costs incurred by the District for administration, employee benefits, engineering, and related operating expenditures, which are not charged directly to the project. The total overhead costs charged to projects in 2020 was \$771,782.

NOTE 9 CONTINGENCIES

Grants

The District participates in state and federal grant programs, which are governed by various rules and regulations of the grantor agencies. Costs charged to the respective grant programs are subject to audit and adjustment by the grantor agencies; therefore, to the extent that the District has not complied with the rules and regulations governing the grants, refunds of money received may be required and the collectability of any related receivable at December 31, 2020, may be impaired. The District is not aware of any significant contingent liabilities relating to compliance with the rules and regulations governing the respective grants.

Claims and Litigation

The District is not presently involved in any legal actions relating to projects undertaken or attempted to be undertaken that are deemed to be material to the financial statements.

NOTE 10 CONSTRUCTION COMMITMENTS

The District had approximately \$2.7 million in construction commitments for capital projects as of December 31, 2020.

NOTE 11 NEW PRONOUNCEMENTS

GASB Statement No. 87, *Leases*, establishes a single model for lease accounting based on the foundational principle that leases are financings of the right to use an underlying asset. This Statement requires recognition of certain lease assets and liabilities for leases that were previously classified as operating leases and recognized as inflows of resources or outflows of resources based on the payment provisions of the contract. Under this Statement, a lessee is required to recognize a lease liability and an intangible right-to-use lease asset, and a lessor is required to recognize a lease receivable and a deferred inflow of resources, thereby enhancing the relevance and consistency of information about governments' leasing activities. This Statement is effective for reporting periods beginning after June 15, 2021. Earlier application is encouraged.

GASB Statement No. 89, Accounting for Interest Cost Incurred before the End of a Construction *Period*, establishes accounting requirements for interest cost incurred before the end of a construction period. This Statement requires that interest cost incurred before the end of a construction period be recognized as an expense in the period in which the cost is incurred for financial statements prepared using the economic resources measurement focus. As a result, interest cost incurred before the end of a construction period will not be included in the historical cost of a capital asset reported in a business-type activity or enterprise fund. The requirements of this Statement are effective for reporting periods beginning after December 15, 2020. Earlier application is encouraged.

GASB Statement No. 91, *Conduit Debt Obligations*, provides a single method of reporting conduit debt obligations by issuers and eliminates diversity in practice associated with (1) commitments extended by issuers, (2) arrangements associated with conduit debt obligations, and (3) related note disclosures. This Statement clarifies the existing definition of a conduit debt obligation; establishes that a conduit debt obligation is not a liability of the issuer; establishes standards for accounting and financial reporting of additional commitments and voluntary commitments extended by issuers and arrangements associated with conduit debt obligations; and improves required note disclosures. This Statement also addresses arrangements—often characterized as leases—that are associated with conduit debt obligations. The requirements of this Statement are effective for reporting periods beginning after December 15, 2021. Earlier application is encouraged.

GASB Statement No. 92, *Omnibus 2020*, provides additional guidance to improve consistency of authoritative literature by addressing practice issues identified during the application of certain GASB statements. This statement provides accounting and financial reporting requirements for specific issues related to leases, intra-entity transfers of assets, postemployment benefits, government acquisitions, risk financing and insurance-related activity of public entity risk pools, fair value measurements and derivative instruments. The requirements of this Statement are effective for reporting periods beginning after June 15, 2021. Earlier application is encouraged.

GASB Statement No. 96, *Subscription-Based Information* Arrangements provides guidance on the accounting and financial reporting for subscription-based information technology arrangements (SBITAs). A SBITA is defined as a contract that conveys control of the right to use another party's (a SBITA vendor's) information technology (IT) software, alone or in combination with tangible capital assets (the underlying IT assets), as specified in the contract for a period of time in an exchange or exchange-like transaction. Under this Statement, a government generally should recognize a right-to use subscription asset—an intangible asset and a corresponding subscription liability. The requirements of this Statement will improve financial reporting by establishing a definition for SBITAs and providing uniform guidance for accounting and financial reporting for transactions that meet that definition. The requirements of this Statement are effective for fiscal years beginning after June 15, 2022, and all reporting periods thereafter. Earlier application is encouraged.

Management has not yet determined what effect these statements will have on the District's financial statements.

NOTE 12 SUBSEQUENT EVENTS

No significant events occurred subsequent to the District's year end. Subsequent events have been evaluated through March 4, 2021, which is the date these financial statements were available to be issued.

SUPPLEMENTARY INFORMATION

RED LAKE WATERSHED DISTRICT BUDGETARY COMPARISON SCHEDULE - GENERAL FUND FOR THE YEAR ENDED DECEMBER 31, 2020

REVENUES	5	nal and Final Budget		Actual 2020	V	ariance
Tax Levies	\$	100,000	\$	100,000	\$	-
Miscellaneous		7,000		1,340		(5,660)
Allocated Interest	<u>-</u>		2	7,013	2	7,013
Total Revenues	3	107,000	-	108,353	(1,353
EXPENDITURES						
General and Administrative		146,040		46,816		(99,224)
Interest	-		3	4,421	3 	4,421
Total Expenditures	7).	146,040	S. 	51,237		(94,803)
Expenditures Exceed Revenues		(39,040)		57,116	>. <u></u>	96,156
		450.400		450 400		
FUND BALANCE JANUARY 1		152,122		152,122		
FUND BALANCE DECEMBER 31	\$	113,082	\$	209,238		

See Note to the Budgetary Comparison Schedule

RED LAKE WATERSHED DISTRICT NOTE TO THE BUDGETARY COMPARISON SCHEDULE FOR THE YEAR ENDED DECEMBER 31, 2020

NOTE 1 – BUDGETARY COMPARISON

The budget is prepared using the same method of accounting as the financial statements. The annual adopted budget is not legally binding on the District, with the exception of the revenue budget for the general fund, which is limited by state statute at \$250,000 and set by the Board for 2020 at \$107,000. All appropriations lapse at year-end.

 \hat{v}

			Revenues	nes	ĺ		Expenses		Transfer	
	Fund Balance	Assessments and Other	Operating/ Capital Grants	Allocated			Allocated	Allocated		Fund Balance
	(Deficit) January 1	Charges for Services	and Contribution	Interest Earned	Taxes	Direct	Interest Charged	Salary and Overhead	ln()	(Deficit) December 31
GENERAL FUND	\$ 152,122	\$ 1,340	۰ ج	\$ 7,013	\$ 100,000	\$ 818,598	\$ 4,421	\$ (771,782)	، ده	\$ 209,238
SPECIAL REVENUE FUND JOBS:										
Red Lake River Project	63,993	4,382	ı	863	ı	ı		166	'	69,072
Clearwater River Project	32,526	7,720		467		•	'	•		40,713
Lost River Project	10,519	2,683	'	151	•	'	'	'	1	13,353
RLWD Ditch #1	(230)	3,531	•	•	•	4,173	20	2,828	1	(4,020)
RLWD Ditch #3	(586)	5,867	ı	12	ı	33	'	2,018	,	3,242
State Ditch #83	60,316 2 225	28,521	450	919 76	٠	5,061	•	3,383	I	81,762
RLVVU UIICII #/ Diao Lako Maintananao	2,930	0000		RC	•	1,080	' 2	902,2		6,/88
	010/F)	0,140 551		- 76		002	C	a,433		(0,04-0) 1 157
RLWD Ditch #9	(661)	806	,	5 '		771		383		(B63)
J.D. Ditch #72	3,351	6,922		58		3.458	• •	862	'	6.011
Clearwater/Wild Rice River	6,629	2,028	I	91	,		1	2,990	'	5,758
Branch A & 1, J.D. #2	4,269	2,321	'	22	ı	555	'	8,844	'	(2,787)
Main J.D. #2 and Branch B&C	743	3,314	1	15	'	1,325		1,002	'	1,745
Main J.D. 2C. Eck	3,177	478	•	43	'	'	'	236	1	3,462
Krostue Petition	(6,891)	3,618	•		•	1,920	80	914	'	(6,187)
Clearwater County Joint Ditch #4	3,995	1,291	•	55		'	'	1,496	ı	3,845
Clearwater County Joint Ditch #5	(11,188)	2,826	'	'	'	2,853	156	892	·	(12,263)
Clearwater County Ditch #1	1,794	1,317	'	29		'	,	298		2,842
Clifford Arveson Ditch	2,253	2,801		27		28	1	855		4,198
Winsor/Hangaard/Clearwater County Petition	11,306	8,249	'	183	'	131	'	3,388	'	16,219
Equality RLWD Ditch #1, lat C	(3,063)	4,764	•	' !	•	2,853	4	1,149	'	(2,345)
K. Johnson Petition Dall County Dist We for 51 47 04	2,062	ASE Z	ı	71	'	1,440	' 7	2,210		167
Polic County Litter # S 104, 01, 47, 34 TRF Drainane Ditch /Challenger Ditch)	(1.366)	1004		,)		11,920	\$ ₹	4,212 AA7		(000'51)
Scott Baatz Petition	672	1.131		-	([]	250	3 '	1.838	1	(284)
Polk County Ditch #63 Improvement	17,000	3,388	,	228	'	1,680	1	1,778	ı	17,158
Polk County Ditch #33 Improvement	3,406	5,873	'	33	,	4,618		2,387	'	2,307
RLWD Ditch #10	3,747	3,356	82,303	402		3,129	'	2,013	ſ	84,666
RLWD Ditch #11	15,367	569	•	171	•	2,877	'	1,915	ı	11,321
RLWD Ditch #12	(6,705)	15,927		ſ	•	14,426	130	5,633		(10,967)
RLWD Ditch #14	(5,266)	5,883		'	1	5,333	108	1,873	1	(6,697)
RLWD Ditch #15	62,115	3,574		242		14,306	'	4,537	'	47,591
Burnham Creek Channel	7,432	15,500	'	49	ı	18,439	' ;	8,124	ı	(3,582)
	(555)	1,281	'	' !	'	6/6	18	1,646	'	(1,612)
Thief River Falls Flood Damage Reduction Project	1,150	375	- 000 04	10	'	940	'	178	·	417
KLWU UItch #16 Immost to Bolf Co. #30	2,029,425	*)	12,030	18,446	ı	1,620,453 50,065	1 300	9,068 11 666	1	429,86U
	(63,135)	1 001 011	- 44	1 00 00	ľ	00,050	GDE'L	11,000	1	(126,225)
IUIAL SPECIAL REVENUE	2,242,012	1/8//22	84,183	23,138	1	1,//b,410	NRO'Z	104,82b		440'000

-37-

RED LAKE WATERSHED DISTRICT STATEMENT OF RECEIPTS AND DISBURSEMENTS AND CHANGES IN FUND BALANCE – ALL FUNDS – MODIFIED CASH BASIS – CONTINUED FOR THE YEAR ENDED DECEMBER 31, 2020

			Revenues	ues		ļ		Expenses		Transfer	
	Fund Balance	Assessments and Other	Operating/ Capital Grants	Allocated				Allocated	Allocated		Fund Balance
	(Deficit) January 1	Charges for Services	and Contribution	Interest Eamed	axes		Direct	Interest Charged	Salary and Overhead	n (Out)	(Deficit) December 31
CAPITAL PROJECT FUND JOBS											
Moose River Project	0 69	' S	 S	9	9 9	69	25,828	\$ 214	\$ 6,208	\$ 32,250	9
County Ditch 20/State Ditch 83	9	6	(14))		0.90		((•))	2	222	224	1
Baird Beyer Dam	(*)		(*))	Эў.	Ĕ,		0	U.	8	ж.	ĸ
Lost Kiver Impoundment	•		•		£)		2	ł		¥	Ĭ
Stream Gauging	x	ũ.	*	8	đ.		23,568	367	20,650	44,585	8
Culterity Sizing	x) I	× 1	<u>e</u>	× :) .	33	6,170	6,203	3
Dine Lake DMT			11 200		5 D		56.06A	114	5,167 9,004	12,189	1407 450
Little Pine Lake WMA	(cco'nec)		080,41		1.02		ton'ou	7.14 7	0,UZ1 756	763	(901,100)
Pine Lake FDR	0	ž	•	Q	ia.		75,507	84	575		(76.166)
Hydrologic Analysis	((*))			5	1.5		836	141	24,044	25,021	
Errergency Maintenance	114,280	5		1,522			¢		Ĩ	ï	115,802
RRWMB - Technical Com	x	5	×		8		95	105	12,762	12,962	
Water Quality		T	9	ŝ	e.		40,769	1,078	126,927	168,774	3
Maintenance Dams	×	×	×				×	17	1,897	1,914	1
Odney Flaat Dam	×		æ	μ. 	3		×	2	300	302	٠
Latundresse Dam		a	a i	9				1	i.	1	ā
Miller Dam			90 B	3			0005	-	127	128	
Seeger Dam		193	(#1)		196		a c	4	670	674	
Blackduck Lake Structure	ĸ	U	•5		5		•)	•	ii e	' .	1
	90) 91)	E:	x	8			×		56	56	
Nongerbo Lake Project	A S (x)	8			(4)		ē.	Ă.	8
reu Lake res/ouou Lake Penn Co Road #7	• •		• •				x 3		166	167	
Parnell Impoundment		4,243			1		20.250	154	5.353	21.514	3
Permits	0	1.*	79	19	12		6,448	914	149,461	156,823	i)
Project Development	Э	13	×	3(728	473	43,957	45,158	
Louisville/Parnell Project	()())	6,540	7(40)	•	1197		1,803	'	22	(4,662)	Ŭ.
Challenger Ditch Realign	а) 	E	i i	6	10		60	2	418	420	ŝ
Ring Dike Program - General	(2,881)	22	3,174	8			×	9	1,810	ŝ	(1,523)
Ring Dike Program - Shaumburg	(4,081)	£	3,892				2,173	27	818	<u>.</u>	(3,207)
Ring Dike Program - Threat	(6,861)	B,175	7,864	8	,		18,353	119	4,896	ž	(14,190)
Ring Dike Program - Ste Marie		i.e	34	9			x	-	667	3	(668)
Ring Dike Program - P Nelson	a	08		(0			94	-	524	ų.	(525)
G.I.S.	•			8			10,000	241	32,802	43,043	
Wettand Banking	3415	41,720	1,112	125	(1)		576	'	1,387	(40,994)	Ϋ́.
Ten Year Overall Plan	249,822		535,575	5, /60	1 0		478,901	'	12,638	<u>.</u>	299,618
Thief River 1W1P	(79,886)	ĸ	290,414	1,040	10		6,837	1	19,854	8	184,877
PTMAPP Grant	(49,957)		24,224	<u>s</u>			2,597	429	6,867	35,626	•
Clearwater River 1W1P	ï	21	x	<u>)</u>	M		* j		3,688		(3,688)
North Parnell Storage Site	*		Ŷ	×			750	5	302	1,057	a.
Clearwater River - IMUL	а к	(*)	•	•	.*		×	21	2,043	2,064	75

-38-

RED LAKE WATERSHED DISTRICT STATEMENT OF RECEIPTS AND DISBURSEMENTS AND CHANGES IN FUND BALANCE – ALL FUNDS– MODIFIED CASH BASIS – CONTINUED FOR THE YEAR ENDED DECEMBER 31, 2020

.

			INCAGINGS	200			Lixpenses		Iransrer	
	Fund Balance	Assessments and Other	Operating/ Canital Grants	Allocated			Allocated	Allocated		Fund Balance
	(Deficit)	Charges for	and	Interest			Interest	Salary and	드	(Deficit)
	January 1	Services	Contribution	Earned	Taxes	Direct	Charged	Overhead	(Out)	December 31
Red River Corridor	, S	69	9 9	8	69	s S	9 9	\$ 695	\$ 700	о 9
Erosion Control Projects	9		3	6	•	108,193	465	3,893	112,551	5
Drainage- Inv & Insp	•0		R.	2	8	4,000	45	604	4,649	
FEMA D-Firm Grant	8			ž		X	7	943	950	X
Black River Impoundment	(820,784)	19,812	22,365	ž	8	4,219,434	16,994	44,346	3	(5,059,381)
Web Page Development	(1,502)	1	1,500	5		144	18	1,983	1,081	(1,066)
Administrative Construction	8,843,822	•	65,911	127,702	1,547,099	Ň	•		(917,320)	9,667,214
Burnham Creek - BR6	8	*			Ť	136,280	392	7,804		(144,476)
Euclid East Impoundment	1	4,180			<u> </u>	7,218	109	10,973	14,120	
Brandt Impoundment	8	102		6	36) (54,013	290	14,733	68,934	ž
Brandt Channel Restoration	Ę	•		100	6	1,022	6	9	1,031	9
Grand Marais - Restoration	۲	*		×	Ĭ.	5,817	49	1,529	7,395	ŝ
Grand Marais Cut Channel Stabilization	8	a.		8	8	500	7	530	1,037	ia.
Clearwater Public Education (River Watch)		1940	1980	a.	(ii) (ii)	310	162	17,418	17,890	r.
Red River Basin Long Term Flood Control	(1,846,594)	10	ĸ	5	1	(1,786,652)	22,642	2,536	85,120	
Four Legged Lake PWT			*	ă	à	203	ũ	111	317	ũ.
BWSR Flood Storage Pilot Project			0.5	ŭ	1	313	2	132	447	1
Thief River TMDL	i)	•		P.	Ē.	5	e	341	344	R.
Cleanwater River WRAP	(22,236)	×	6,960	æ		Ř	344	15,838	31,458	
TRF Westside FDR	(971,748)	•	4,703,678	•	•	6,788,649	41,923	36,413	•	(3, 135,055)
State/Local/Federal Grants		::•	7 9 1	9.6.1	90) 1		-	99	67	
Agassiz NWR Wetland	(3,691)		96, 183	•	•	95,600	106	2,334	'	(5,548)
Agassiz Grant SILT	(1,389)	#	48,757			48,750	129	1,456	2,968	-
Total Capital Projects	5,005,459	84,772	5,826,007	136,149	1,547,099	10,483,685	93,982	666,956		1,354,863
Total All Funds	\$ 7,399,653	\$ 264,834	\$ 5.920.790	\$ 166.300	\$ 1.647,099	\$ 13 078 693	\$ 100.483		•	\$ 2.219.500

-39-

RED LAKE WATERSHED DISTRICT STATEMENT OF DIRECT EXPENDITURES BY CLASSIFICATION – GOVERNMENTAL FUNDS - MODIFIED CASH BASIS FOR THE YEAR ENDED DECEMBER 31, 2020

DIRECT EXPENDITURES:		2020
Salaries -		
Inspection	\$	38,585
Survey - Preliminary		7,819
Survey - Construction		389
Drafting		17,716
Engineering		37,478
Project Administration		304,374
Field Work - Water Programs		38,401
Other		45,497
Compensated Absences		38,912
Payroll Taxes and Benefits		115,455
Manager's Expense		14,531
Travel, Mileage, Meetings and Per Diems		2,156
Audit		9,450
Legal		48,020
Appraisal and Viewers		13,333
Other Professional Fees		330,931
Office Supplies		13,390
Office Equipment		12,236
Dues and Subscriptions		9,993
Insurance and Bonds		29,239
Repairs and Maintenance		14,226
Utilities		9,126
Telephone		8,784
Advertising and Publications		12,273
Truck Expense		10,685
Miscellaneous		37,025
Land Acquisition and Easements		273,236
Construction	1	0,557,835
Engineering Costs and Fees		4,746
Engineering Fees		1,010,418
Engineering Equipment		12,434
Total Expenditures	\$ 1	3,078,693

BradyMartz

INDEPENDENT AUDITOR'S REPORT ON MINNESOTA LEGAL COMPLIANCE

Board of Managers Red Lake Watershed District Thief River Falls, Minnesota

We have audited, in accordance with auditing standards generally accepted in the United States of America and the standards applicable to the financial audits contained in *Government Auditing Standards*, issued by the Comptroller General of the United States, the modified cash basis financial statements of the governmental activities, each major fund, and the remaining fund information of the Red Lake Watershed District of Thief River Falls, Minnesota as of and for the year ended December 31, 2020 and the related notes to the financial statements, and have issued our report thereon dated March 4, 2021.

Legal Compliance

In connection with our audit, nothing came to our attention that caused us to believe that the District failed to comply with the provisions of contracting and bidding, deposits and investments, conflicts of interest, claims and disbursements, and miscellaneous provisions of the *Minnesota Legal Compliance Audit Guide for Political Subdivisions*, promulgated by the State Auditor pursuant to Minn. Stat. § 6.65, insofar as they relate to accounting matters. However, our audit was not directed primarily toward obtaining knowledge of such noncompliance. Accordingly, had we performed additional procedures, other matters may have come to our attention regarding the District's noncompliance with the above referenced provisions insofar as they relate to accounting matters.

Purpose of the Report

The purpose of this report is solely to describe the scope of our testing of compliance and the result of that testing, and not to provide an opinion on compliance. Accordingly, this communication is not suitable for any other purpose.

torady Martz

BRADY, MARTZ & ASSOCIATES, P.C. THIEF RIVER FALLS, MINNESOTA

March 4, 2021

BradyMartz

INDEPENDENT AUDITOR'S REPORT ON INTERNAL CONTROL OVER FINANCIAL REPORTING AND ON COMPLIANCE AND OTHER MATTERS BASED ON AN AUDIT OF FINANCIAL STATEMENTS PERFORMED IN ACCORDANCE WITH GOVERNMENT AUDITING STANDARDS

Board of Managers Red Lake Watershed District Thief River Falls, Minnesota

We have audited, in accordance with the auditing standards generally accepted in the United States of America and the standards applicable to financial audits contained in *Government Auditing Standards* issued by the Comptroller General of the United States, the modified cash basis financial statements of the governmental activities, each major fund, and the remaining fund information of the Red Lake Watershed District, as of and for the year ended December 31, 2020, and the related notes to the financial statements, which collectively comprise the Red Lake Watershed District's basic financial statements and have issued our report thereon dated March 4, 2021.

Internal Control Over Financial Reporting

In planning and performing our audit of the financial statements, we considered the Red Lake Watershed District's internal control over financial reporting (internal control) as a basis for designing audit procedures that are appropriate in the circumstances for the purpose of expressing our opinions on the financial statements, but not for the purpose of expressing an opinion on the effectiveness of Red Lake Watershed District's internal control. Accordingly, we do not express an opinion on the effectiveness of the Red Lake Watershed District's internal control.

A *deficiency in internal control* exists when the design or operation of a control does not allow management or employees, in the normal course of performing their assigned functions, to prevent, or detect and correct misstatements on a timely basis. A *material weakness* is a deficiency, or a combination of deficiencies, in internal control such that there is a reasonable possibility that a material misstatement of the entity's financial statements will not be prevented, or detected and corrected on a timely basis. A *significant deficiency* is a deficiency, or a combination of deficiencies, in internal control that is less severe than a material weakness, yet important enough to merit attention by those charged with governance.

Our consideration of internal control was for the limited purpose described in the first paragraph of this section and was not designed to identify all deficiencies in internal control that might be material weaknesses or significant deficiencies and therefore, material weaknesses or significant deficiencies may exist that were not identified. Given these limitations, during our audit we did not identify any deficiencies in internal control that we consider to be material weaknesses. We did identify a certain deficiency in internal control, described in the accompanying schedule of findings and responses as item 2020-001 that we consider to be a significant deficiency.

Compliance and Other Matters

As part of obtaining reasonable assurance about whether Red Lake Watershed District's financial statements are free from material misstatement, we performed tests of its compliance with certain provisions of laws, regulations, contracts, and grant agreements, noncompliance with which could have a direct and material effect on the financial statements. However, providing an opinion on compliance with those provisions was not an objective of our audit, and accordingly, we do not express such an opinion. The results of our tests disclosed no instances of noncompliance or other matters that are required to be reported under *Government Auditing Standards*.

Red Lake Watershed District's Response to Finding

Red Lake Watershed District's response to the finding identified in our audit is described in the accompanying schedule of findings and responses. The District's response was not subjected to the auditing procedures applied in the audit of the financial statements and, accordingly, we express no opinion on it.

Purpose of this Report

This purpose of this report is solely to describe the scope of our testing of internal control and compliance and the result of that testing, and not to provide an opinion on the effectiveness of the District's internal control or on compliance. This report is an integral part of an audit performed in accordance with *Government Auditing Standards* in considering the District's internal control and compliance. Accordingly, this communication is not suitable for any other purpose.

Korady Mari

BRADY, MARTZ & ASSOCIATES, P.C. THIEF RIVER FALLS, MINNESOTA

March 4, 2021

RED LAKE WATERSHED DISTRICT SCHEDULE OF FINDINGS AND RESPONSES FOR THE YEAR ENDED DECEMBER 31, 2020

2020-001 Finding – Significant Deficiency

Criteria

An appropriate system of internal control requires the District to prepare financial statements in compliance with the modified cash basis of accounting.

Condition

The District's personnel prepare periodic financial information for internal use that meets the needs of management and the board. However, the District currently does not prepare the financial statements, including the accompanying note disclosures, as required by the modified cash basis of accounting. The District has elected to have the auditors assist in the preparation of the financial statements and notes.

Cause

The District elected to have the auditors assist with the preparation of the financial statements for efficiency.

Effect

There is an increased risk of material misstatement to the District's financial statements.

Recommendation

We recommend the District consider the additional risk of having the auditors assist in the preparation of the financial statements and note disclosures. As a compensating control, the District should establish an internal control policy to document the annual review of the financial statements and to review the financial statements disclosure checklist.

Views of Responsible Officials and Planned Corrective Actions

The District agrees with the recommendation and will review on an annual basis.

RED LAKE WATERSHED DISTRICT CORRECTIVE ACTION PLAN DECEMBER 31, 2020

2020-001 Finding

Contact Person – Myron Jesme, Administrator

Corrective Action Plan - Will establish a policy to document review of financial statements and notes.

Completion Date – Ongoing

Threat Ring Dike, RLWD Project No. 129AS Bid Opening March 11, 2021, 9:30 a.m.

Engineers Estimate -\$ 79,639.00

Contractor	Bid Amount \$

STATE OF MINNESOTA DEPARTMENT OF TRANSPORTATION And RED LAKE WATERSHED DISTRICT AMENDMENT NO. 1

State Project Number (S.P.): Trunk Highway Number (T.H.): Bridge No.: 5701-33 1=033 57X08 Original Amount Encumbered \$267,871.54

Amended Amount Encumbered \$20,564.06

> Total Obligation <u>
> \$288,435.60</u>

This Agreement is between the State of Minnesota, acting through its Commissioner of Transportation ("State") and the Red Lake Watershed District acting through its Board of Managers ("Watershed District").

Recitals

- The State has a contract with the Watershed District identified as MnDOT Contract No. 1035296 ("Original Contract") to provide payment by the State to the Watershed District for the State's share of the costs of the box culvert (Bridge No. 57X08) construction and other associated construction upon, along, and adjacent to Trunk Highway No. 1 from 993 feet east of 120th Avenue Northeast to 1,363 feet west of 125th Avenue Northeast under State Project No. 5701-33 (T.H. 1=033); and
- 2. This Agreement is amended to have the State pay removal and backfill of roadway embankment, an unsuitable material was placed on the roadway embankment and will be backfilled with select granular borrow once removed; and
- 3. The State and the Watershed District are willing to amend the Original Contract as stated below.

Contract Amendment

The Watershed District must not begin work under this contract until this contract is fully executed and the Watershed District has been notified by the State's Authorized Representative to begin the work.

In this Amendment deleted contract terms will be struck out and the added contract terms will be underlined.

REVISION 1. Article 1.5 is amended as follows:

1.5 *Exhibits.* The Preliminary Amended Revised Schedule "I" is attached incorporated into this Agreement.

REVISION 2. Article 6.1 is amended as follows:

6.1 Schedule "I". The Preliminary <u>Amended Revised</u> Schedule "I" includes all anticipated State participation construction items and the construction engineering cost share covered under this Agreement.

REVISION 3. Article 6.2 is amended as follows:

6.2 State Participation Construction. The State will participate in the following at the percentages indicated.

A. 100 Percent up to the capped amount will be the State's rate of cost participation in all of the Bridge No. 57X08 construction. The construction includes, but is not limited to, those construction items tabulated on Sheet No. 2 of the Preliminary Amended Revised Schedule "I"

REVISION 4. Article 7.1 is amended as follows:

7.1 State Cost. \$350,000.00 \$288,435.60 is the State's estimated share of the costs of the contract construction which includes the 8 percent construction engineering cost share and a \$70,777.02 contingency amount as shown in the Preliminary Amended Revised Schedule "I". The Preliminary Amended Revised Schedule "I" was prepared using estimated quantities and contractors unit prices, and may include any credits or lump sum costs. Upon review of the construction contract bid documents described in Article 3.2., the State will decide whether to concur in the Watershed District's award of the construction contract and, if so, prepare a Revised Schedule "I" based on construction contract unit prices, which will replace and supersede the Preliminary Schedule "I" as part of this Agreement. The contingency amount is provided to cover increased State cost in order to prepare the Revised Schedule "I" with contract unit prices. The States participation in the Project will be capped at \$350,000.00 as shown in the Schedule "I".

REVISION 5. Article 7.2 is amended as follows:

- **7.2 Conditions of Payment.** The State will pay the Watershed District the full and complete lump sum amount as shown in the <u>Amended</u> Revised Schedule "I", after the following conditions have been met:
 - **A.** Encumbrance by the State of the State's full and complete State funded lump sum cost share as shown in the <u>Amended</u> Revised Schedule "I".
 - **B.** Approval by the State's Land Management Director at St. Paul of certified documentation, submitted by the County, for all right of way and easement acquisitions required for the contract construction.
 - **C.** Execution of this <u>Amendment</u> Agreement and transmittal to the Watershed District, including a letter advising of the State's concurrence in the award of the construction contract.
 - **D.** The State's receipt of a written request from the Watershed District for the advancement of funds. The request will include certification by the Watershed District that all necessary parties have executed the construction contract.

The terms of the Original Contract are expressly reaffirmed and are incorporated by reference. Except as amended herein, the terms and conditions of the Original Contract and all previous amendments remain in full force and effect.

[The remainder of this page has been intentionally left blank]

STATE ENCUMBRANCE VERIFICATION

Individual certifies that funds have been encumbered as required by Minnesota Statutes § 16A.15 and 16C.05.

DEPARTMENT OF TRANSPORTATION

Recommended for Approval:

100.00.	
	Ву:
Signed:	(District Engineer)
Date:	Date:
SWIFT Purchase Order: <u>3000507055</u>	Approved:
RED LAKE WATERSHED DISTRICT	By: (State Design Engineer)
The undersigned certify that they have lawfully executed this contract on behalf of the Governmental Unit as required by applicable charter provisions, resolutions, or ordinances.	Date:
Ву:	COMMISSIONER OF ADMINISTRATION
Title: <u>Administrator</u>	By: (With Delegated Authority)
Date:	Date:

AMENDED REVISED SCHEDULE "I" Agreement No. 1035296A01 Red Lake Watershed District

Preliminary: January 6, 2019 Revised: March 24, 2020

Amended Revised: March 3, 2021

S.P. 5701-33 (T.H. 1=033)

State Funds

Bridge installation construction performed under

Watershed District contract with RJ Zavoral & Sons Inc.

located on T.H. 1 from 993 feet east of 120th Avenue Northeast to 1363 feet west of 125th Avenue Northeast

STATE COST PARTICIPATION

 From Sheet No. 2, S.P. 5701-33 Work Items
 267,070.00

 Construction Engineering (8%)
 21,365.60

 (1) Total Encumbered Amount
 \$288,435.60

(1) State cost participation for construction and construction engineering is capped at \$350,000.00 as described in Article 7.1

	(1) 100% STATE				1035296
ITEM	S.P. 5701-33	UNIT	QUANTITY	UNIT PRICE	COST
NUMBER	WORK ITEMS				(1)
2021.501	MOBILIZATION	LUMP SUM	1.00	25,000.00	25,000.00
2104.503	SAWING BITUMINOUS PAVEMENT (FULL DEPTH)	LIN FT	112.00	2.50	280.00
2104.504	REMOVE BITUMINOUS PAVEMENT	SQ YD	706.00	9.00	6,354.00
2105.504	GEOTEXTILE FABRIC TYPE 5	SQ YD	826.00	1.55	1,280.30
2118.509	AGGREGATE SURFACING CLASS 1	TON	75.00	18.00	1,350.00
2211.509	AGGREGATE BASE, CLASS 5	TON	236.00	11.00	2,596.00
2232.603	MILLED RUMBLE STRIPS - INTERMITTENT	LIN FT	454.00	5.50	2,497.00
2360.509	TYPE SP 12.5 WEARING COURSE MIX (3,C)	TON	308.00	100.00	30,800.00
2412.502	12X6 PRECAST CONCRETE BOX CULVERT END SECTION	EACH	2.00	12,950.00	25,900.00
2412.503	12X6 PRECAST CONCRETE BOX CULVERT	LIN FT	98.00	1,070.00	104,860.00
2451.507	FINE AGGREGATE BEDDING (CV)	CU YD	368.00	15.00	5,520.00
2451.507	GEOTEXTILE FILTER TYPE 4	SQ YD	220.00	2.15	473.00
2511.607	RANDOM RIPRAP SPECIAL	CU YD	85.00	105.00	8,925.00
2563.601	TRAFFIC CONTROL	LUMP SUM	1.00	11,500.00	11,500.00
2563.601	DETOUR SIGNING	LUMP SUM	1.00	7,000.00	7,000.00
2563.602	PORTABLE CHANGEABLE MESSAGE SIGN	EACH	2.00	3,900.00	7,800.00
2573.503	SEDIMENT CONTROL LOG TYPE WOOD CHIP	LIN FT	262.00	6.00	1,572.00
2574.508	FERTILIZER TYPE 3	POUND	50.00	0.50	25.00
2575.505	SEEDING	ACRE	0.30	500.00	150.00
2575.505	DISK ANCHORING	ACRE	0.30	50.00	15.00
2575.508	SEED MIXTURE, 25-141	POUND	15.00	5.00	75.00
2575.509	MULCH MATERIAL, TYPE 1	TON	0.50	200.00	100.00
2575.604	ROLLED EROSION CONTROL PREVENTION CATEGORY 25	SQ YD	1,392.00	1.75	2,436.00
2582.502	6" SOLID LINE MULTI COMP GR IN (WR)	LIN FT	454.00	3.20	1,452.80
2582.502	4" BROKEN LINE MULTI COMP GR IN (WR)	LIN FT	227.00	0.30	68.10
				SUBTOTAL	\$248,029.20
	Change Order No. 7				
	HAUL OFF EXCAVATION	CU YD	1,222.00	3.00	3,666.00
	SELECT GRANGULAR BORROW	TON	2,261.00	6.80	15,374.80
				SUBTOTAL	\$19,040.80
				TOTAL	\$267,070.00
	(1) 100% STATE	\$267,070.00			

RED LAKE WATERSHED DISTRICT

RESOLUTION

IT IS RESOLVED that the Red Lake Watershed District enter into MnDOT Agreement No. 1035296 with the State of Minnesota, Department of Transportation for the following purposes:

To provide for payment by the State to the Watershed District of the State's share of the costs of the Bridge No. 57X08 construction and other associated construction to be performed upon, along, and adjacent to Trunk Highway No. 1 from 993 feet east of 120th Avenue Northeast to 1363 feet west of 125th Avenue Northeast, the limits of which are defined in said Agreement under State Project No. 5701-33 (1=033).

IT IS FURTHER RESOLVED that the Administrator is authorized to execute the Agreement and any amendments to the Agreement.

CERTFICATION

I certify that the above Resolution is an accurate copy of the Resolution adopted by the Board of Managers of the Red Lake Watershed District at an authorized meeting held on the 13th day of February, 2020, as shown by the minutes of the meeting in my possession.

Jay M

Dale M. Nelson

President

Subscribed and sworn to me this <u>24⁺</u> day of <u>February</u> , 2020.
Notary Public-Minnesota · Pennington County
My Commission Expires January 31, 2025
ARLENE J. NOVAK Notary Public-Minnesota My Commission Expires Jan 31, 2025

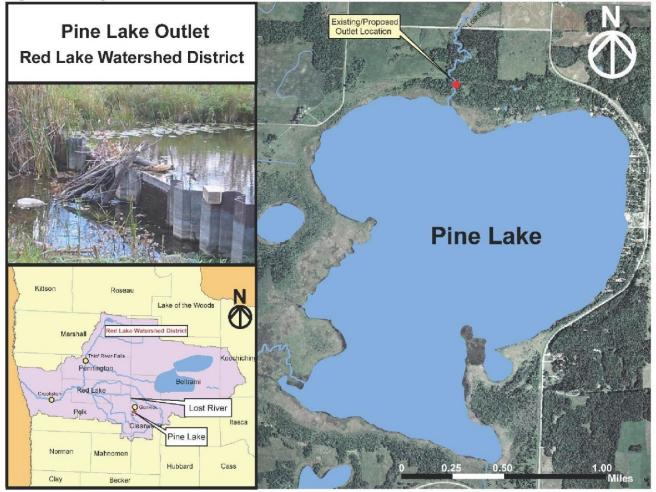




Pine Lake Red Lake Watershed District

FX

Figure 1-1. Project location.



PROJECT BACKGROUND

- Runoff from 45 mi² drainage area can cause rapid increases in lake elevation
- Flooding concerns in 13 of last 33+ years
- Lower lake levels in late summer, fall, and winter
- Goals
 - Flood Damage Reduction
 - Water Quality Enhancement
 - Slightly Higher / Stable Summer Lake Levels
 - Reduce or Eliminate Fish Kills
 - Improve Habitat for Fish & Wildlife

Purpose and Need for Action

The purpose of this proposed action is *Flood Damage Reduction*: Reduce damages to cabins, properties, and shorelines adjacent to Pine Lake caused by minor and major floods, ranging from a minor 2-yr event above Pine Lake elevation 1284.4 mean sea level (MSL) to a major 100-yr, 24-hour event above Pine Lake elevation of 1285.6 MSL.

The proposed action is needed to reduce damage caused by high lake levels flooding lakeshore cabins and properties during frequent runoff events. Precipitation-runoff events cause rapid increases in lake levels and has resulted in flooding of shoreline development in 13 of 39 recent years. Documented peak flood elevations resulted in minor flooding (2-yr to 10-yr: flooding of lawns, docks, and septic systems) of shoreline development during 8 of the 13 events, and major flooding (10-yr to 100-yr: flooding of lawns, docks, septic systems, outbuildings, and cabins) during 5 of the 13 events. The highest recent lake level of the 5 major events was recorded in 2009 and resulted in flood elevations exceeding the natural ground elevation of 52 cabins and exceeding first floor elevations of 22 of those cabins. High lake levels also cause erosion and ice damage to shorelines.

Secondary benefits from the project may include:

- Temporary flood retention during high runoff events;
- Contribution to a regional goal of reducing peak flows along the Red River by 20
 percent during flooding events;
- Management of water levels that support stabilization of water levels for the benefit of wildlife and fish and;
- Maintenance of late Summer and Fall water levels in order to maintain recreational access for boaters.


SPRING 2019



SPRING 2019



What Is Affected	Normal Pool Elev. 1283.5'	2 Year Event Elev. 1284.4'	10 Year Event Elev. 1285.0'	50 Year Event Elev. 1285.4'	100 Year Event Elev. +1285.4'
What Is Affected	LICV. 1203.3	LICV. 1204.4	LIEV. 1203.0	LICV. 1203.4	LICV. + 1203.4
CABINS / HOMES:	0	0	4	4.4	45
Structural and content damage to	0	0	I	14	45
homes and cabins.					
OUTBUILDINGS / SHEDS:	0	2	0	40	45
Damage to structures and stored	0	3	9	16	45
equipment.					
SEPTIC:	0	4	C	12	04
Release of nutrients, e-coli, and	0	I	6	IZ	24
pathogens into Pine Lake.					
	0	3	45	50	62
Erosion, limited yard accessibility,	0	3	45	58	63
and property devaluation. Docks:					
	0	1	52	58	62
Difficult access to dock and lake.	U	I	52	50	63
Flooded areas require +100' dock					
extensions.					
Shoreline:	N1/A	A 11	A 11	A 11	All
Erosion and sedimentation.	N/A	All	All	All	All



11 STEP PROCESS

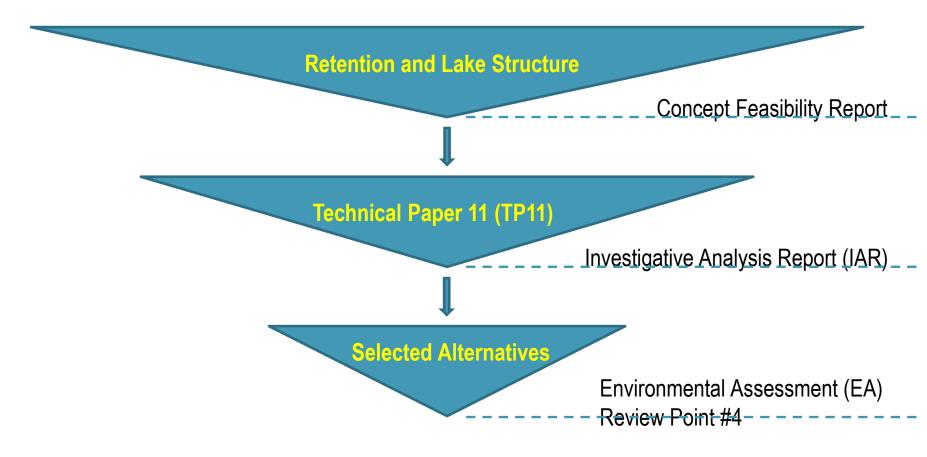
- I. PRE-PLANNING ACTIVITIES
- II. PURPOSE AND NEED FOR ACTION
- III. SCOPE OF THE EA/EIS
- IV. AFFECTED ENVIRONMENT
- v. DEVELOPMENT OF ALTERNATIVES
- VI. ENVIRONMENTAL CONSEQUENCES
- VII. DETERMINATION OF THE PREFERRED ALTERNATIVE
- VIII. CONSULTATION, COORDINATION, AND PUBLIC PARTICIPATION
- IX. PREPARE APPENDICES
- x. ASSEMBLE FULL WATERSHED PLAN
- XI. COMPLETE WATERSHED PLAN

ALTERNATIVES

Based on recommendations in TP11 the following alternatives were considered:

- Future without project (no changes; existing infrastructure maintained and operated in place)
- Reduction of flood volumes through land use changes upstream from Pine Lake
- Increases to channel conveyance capacity downstream from Pine Lake
- Protection/Avoidance (flood-proofing or removing homes around Pine Lake)
- Temporary flood storage through building of retention basins upstream from Pine Lake
- Modification of the Pine Lake outlet structure
- Temporary flood storage with Pine Lake
 outlet structure modification

SCREENING PROCESS

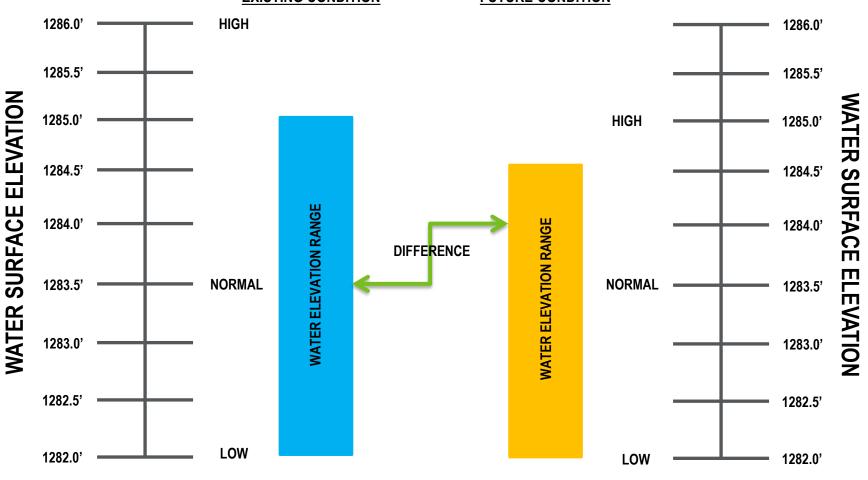


ALTERNATIVE SCREENING

 Alternatives that did not meet the purpose and need were removed from further evaluations

Alternative	Reason for Elimination
Reduction of flood volumes through land use changes upstream from Pine Lake	Restoration of historic upstream wetland areas does not result in a significant reduction in flood volumes. Other more extensive land use changes are not practical or locally desirable.
Increases to channel conveyance capacity downstream from Pine Lake	Reasonably achievable conveyance capacity increases are ineffective in significantly impacting Pine Lake water surface elevations.
Protection/Avoidance	This alternative would not meet the purpose and need of the project because so many properties would need to be acquired and moved or demolished. The fundamental long- term uses of properties and the lake would be forever changed.
Modification of the Pine Lake outlet structure (on a stand-alone basis)	Outlet modifications are ineffective in meeting flood damage reduction goals of the project.

PINE LAKE WATER LEVEL EXISTING CONDITION FUTURE CONDITION



2020 INCREMENTAL ALTERNATIVE - CONSENSUS

- Phase 1 Pine Lake Outlet Structure and Operating Plan (Subject of March 11, 2021 Hearing)
- Phase 2 Downstream Capacity Improvements, Removal of log jams and select culvert capacity increases – TBD as a future step in Project

PINE LAKE VOLUME RELATED TO DRAWDOWN

Size of Pine Lake ~1,200 acres

6 inches of depth across lake ~600 acre-feet

Total volume between El. 1282' – 1283.5' ~1,800 acre-feet Drainage Area ~45 square miles (28,800 acres)

1/2" Runoff ~1,200 acre-feet

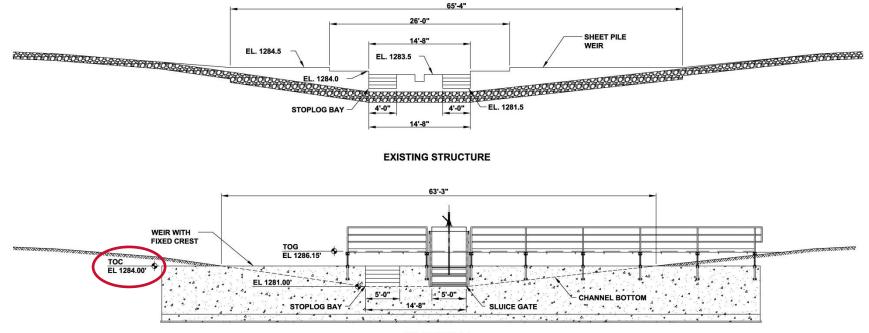
1" Runoff ~2,400 acre-feet

2" Runoff ~4,800 acre-feet

3" Runoff ~9,600 acre-feet


Summary: To raise Pine Lake 1.5 feet, it requires ³/₄" of runoff to fill a volume of 1,800 acre-feet, which is a common Spring occurrence. This volume would have a significant flood damage reduction benefit downstream in the RLWD.

HISTORICAL - STRUCTURE ALTERNATIVE



ALTERNATE 1

SIDE CHANNEL STRUCTURE

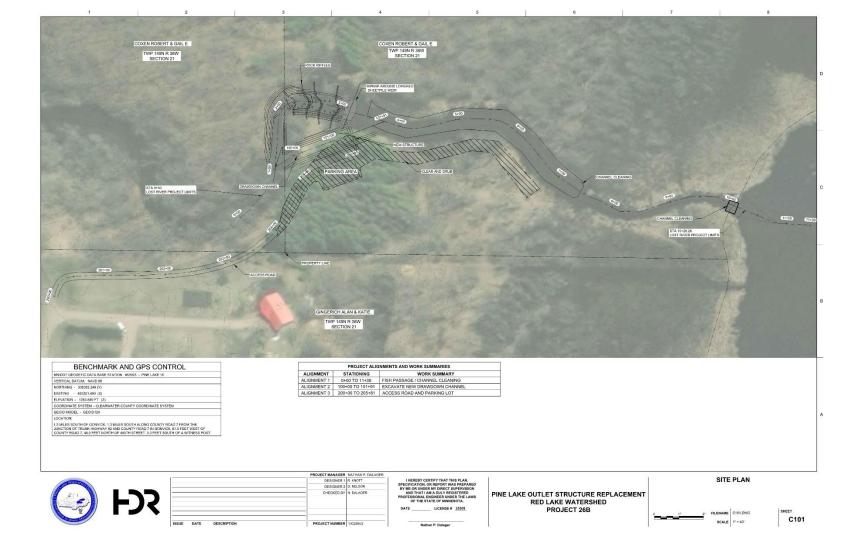


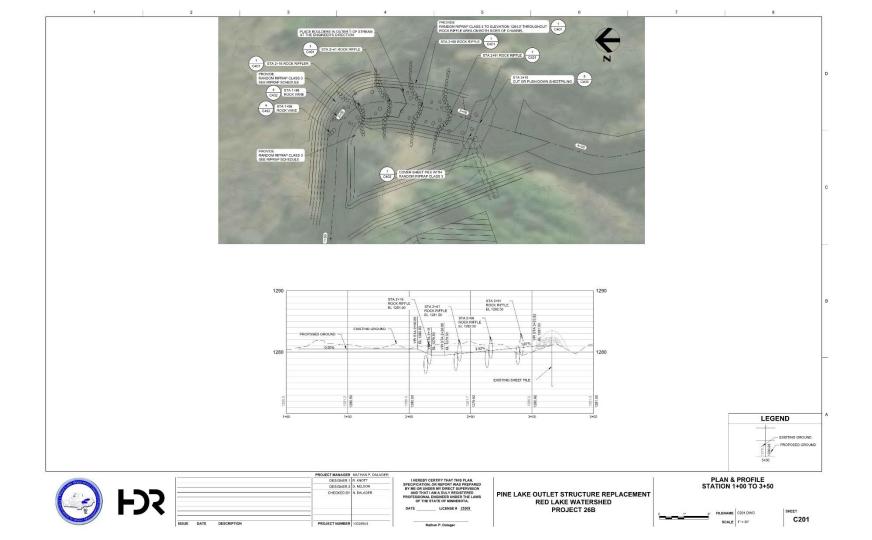
ROCK SLOPE FISHWAY

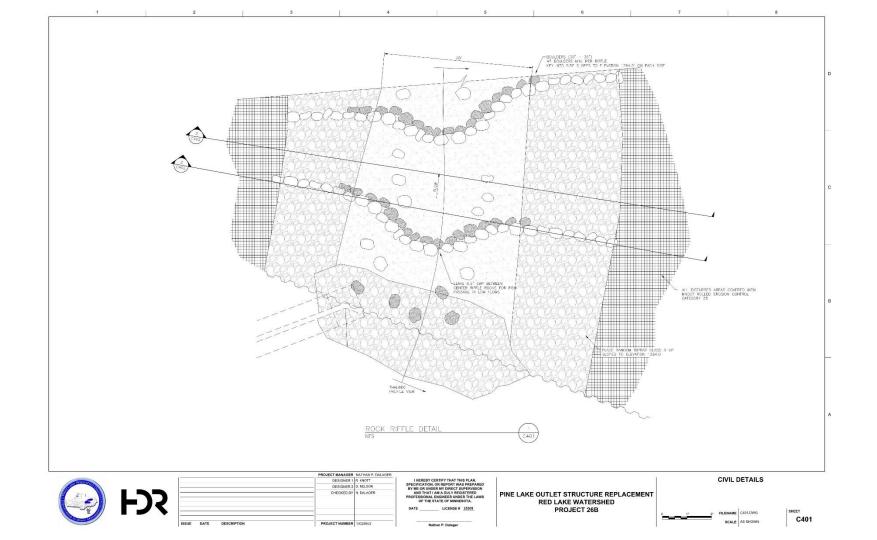
- 1 3' FIELD STONE (depending on shear stress
- 1"-6" COBBLE (for filling void near crest)
- ✤ Fieldstone or waste concrete sub-base

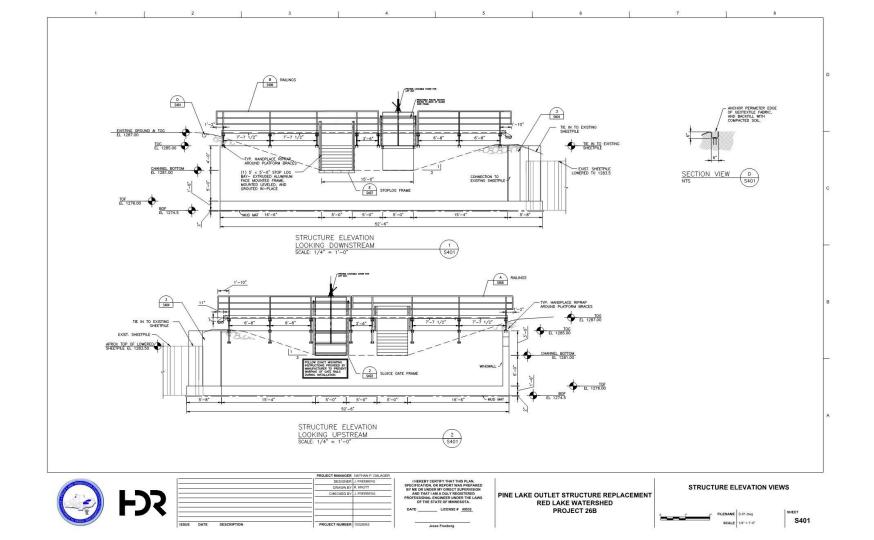


FLOW









SPRING/RUNOFF OPERATING PLAN (LATE FALL DRAWDOWN)

Existing Structure (Approximate)

- Initial Stoplog Crest: 1282.50
- Remove all Stoplogs: 1283.80 1284.20
 - \circ Varies by event intensity, modeled as 1284.20
- Reinsert all Stoplogs: ~1283.75

Proposed Structure

- Initial Stoplog Crest: 1282.50 (*<u>No change</u>)
- Open Gate: 1283.50
- Close Gate (after peak): 1284.10



SUMMER OPERATING PLAN

Existing Structure (Approximate)

- Initial Stoplog Crest: 1283.50
- Remove all Stoplogs: 1284.00 -1284.30
 - \circ Varies by event intensity, modeled as 1284.20
- Reinsert all Stoplogs: ~1283.75
 - \circ Varies by year

Proposed Structure

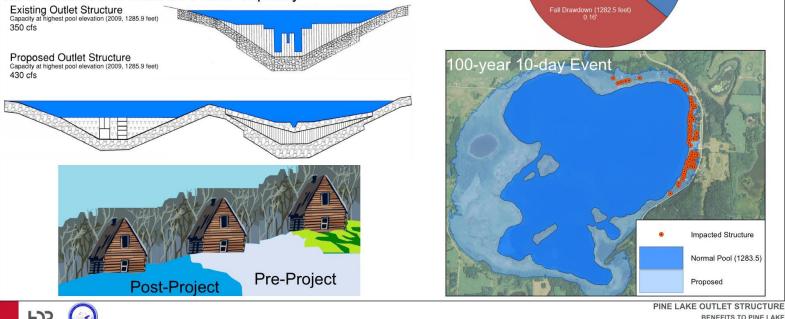
- Weir Crest: 1283.50 (*<u>No Change</u>)
- Open Gate: 1284.20
- Close Gate (after peak): 1284.10



Historic Flooding

- Highest recorded lake level of 1285.9 feet on April 11, 2009
- Lake exceeded or at the natural ground elevation of 52 cabins
- Lake exceeded or at the first floor elevations of 22 cabins

New Structure Increases Outlet Capacity



New Structure Reduces100-year

10-day Event Pool Elevation by 0.4 feet

Lake Outlet Structure

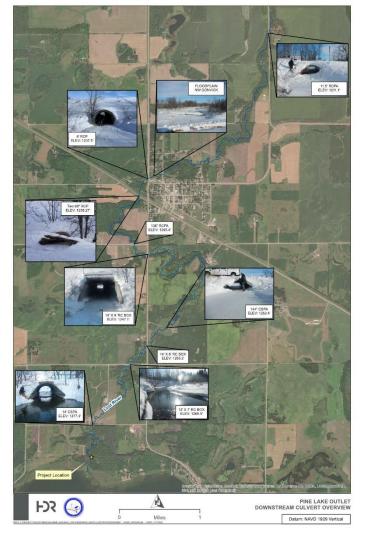
FIGURE 3

BENEFITS OF NEW OUTLET

- FDR @ Pine Lake and Downstream
- Operational Flexibility / Access / Response Time / Safety
- Lower Fall Drawdown for Spring Storage (FDR)
- Discharges Lower DO Water Through Gate
- Fish Passage



DOWNSTREAM CAPACITY



DOWNSTREAM CAPACITY



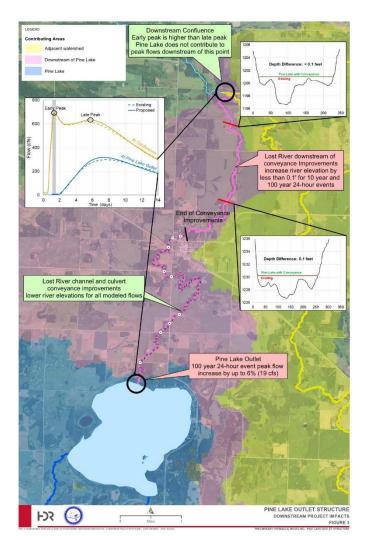
	Activities (7/1/16-12/31/19)	2020	2021
Funding	WG \$15k WD \$300k USDA \$500k	WG \$5k WD \$200k	FDR \$0k WD \$0k RRWMB \$837.5k or RRWMB \$662.5k + NRE source \$175k
	Project Development Preliminary Engineering	Final Design Env. Review Permitting	Construction

Red Lake Watershed District/Pine Lake Project

NEXT STEPS

- RLWD Initiates Project Complete
- RRWMB Step 1 Complete
- Engineer submits Engineer's Report to BWSR / DNR (30 day review) Complete
- RRWMB Step 2 Complete
- RLWD holds hearing in conjunction with Pine Lake Outlet Project 26
 Benefitted Area Landowners
- Project is Established Under MN Statute 103D.605 (~February/March 2021)
- Apply for Permits
- Construction Fall 2021

DOWNSTREAM ATTENUATION



Project: Pine Lake Project

Proposer: Red Lake Watershed District

Description/Location:

Pine Lake is located in northwestern Minnesota within Clearwater County. The Pine Lake outlet consists of a sheet pile dam with two adjustable stop log bays, originally completed in 1981. The stated purpose of the project was to provide flood control measures and recreation benefits.

This project has provided many years of flood control benefits to the area, but over the years of operations it has become evident that the current project does not provide adequate flood control benefits. Having the potential ability to operate the project more effectively with a modified outlet structure would aid in reducing persistent flooding, allow for better management of lake levels, and improve water quality within the lake and downstream.

Project Benefits:

Flood Control

- Reduce peak lake levels
- Reduce agricultural and private property damages
- Improve hydrologic conditions within the subwatershed

New Outlet Structure

- Operational Flexibility / Access / Response Time
- Fall Drawdown for Spring Storage (FDR)
- · Discharges lower DO water through gate
- Fish Passage

Habitat Restoration

 Protect and/or enhance existing upland, wetland, riparian, aquatic habitats, and fish passage

Additional Details:

Project Cost = \$840,000 (construction)

Funding: RRWMB

Status: Proposed

Partners:

• Red River Watershed Management Board

Project Schedule:

5 2	Fire Lake	Ite Minagement Are
2 Som	- En	Lindberg Late
5	and -	Reputero
		Lost Lake
		Willborg
	2	

Activities as of January 2021

- Final design underway
- Project Team concurrence

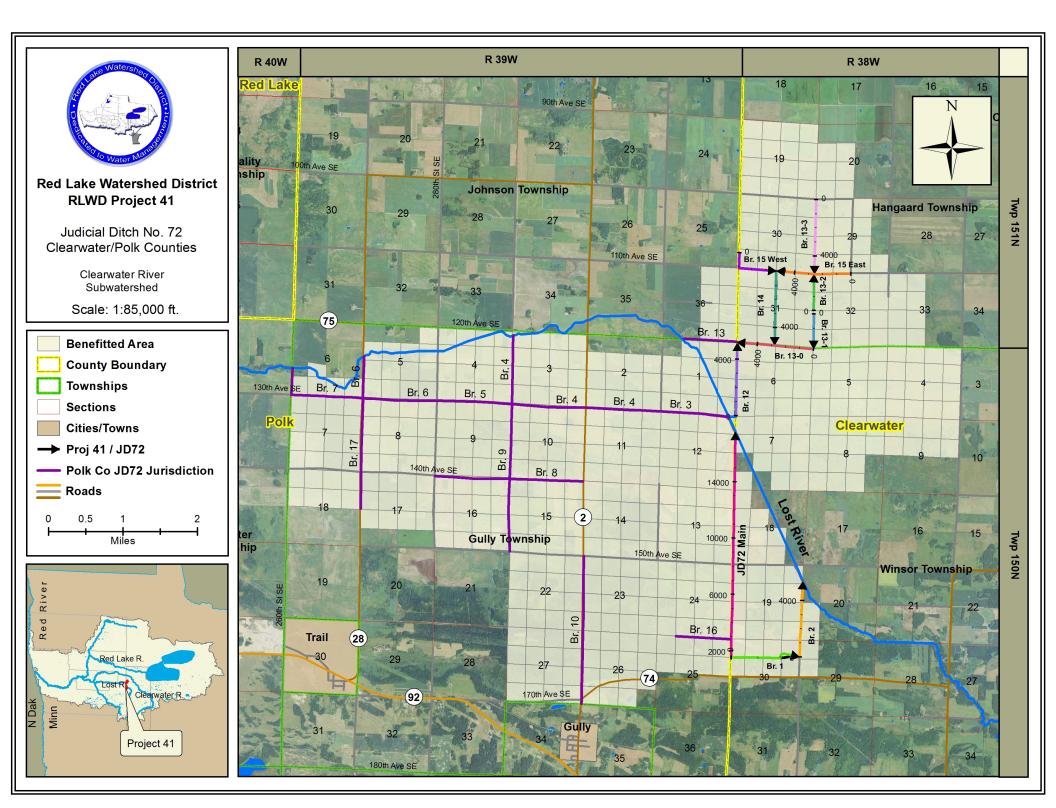
Next Steps

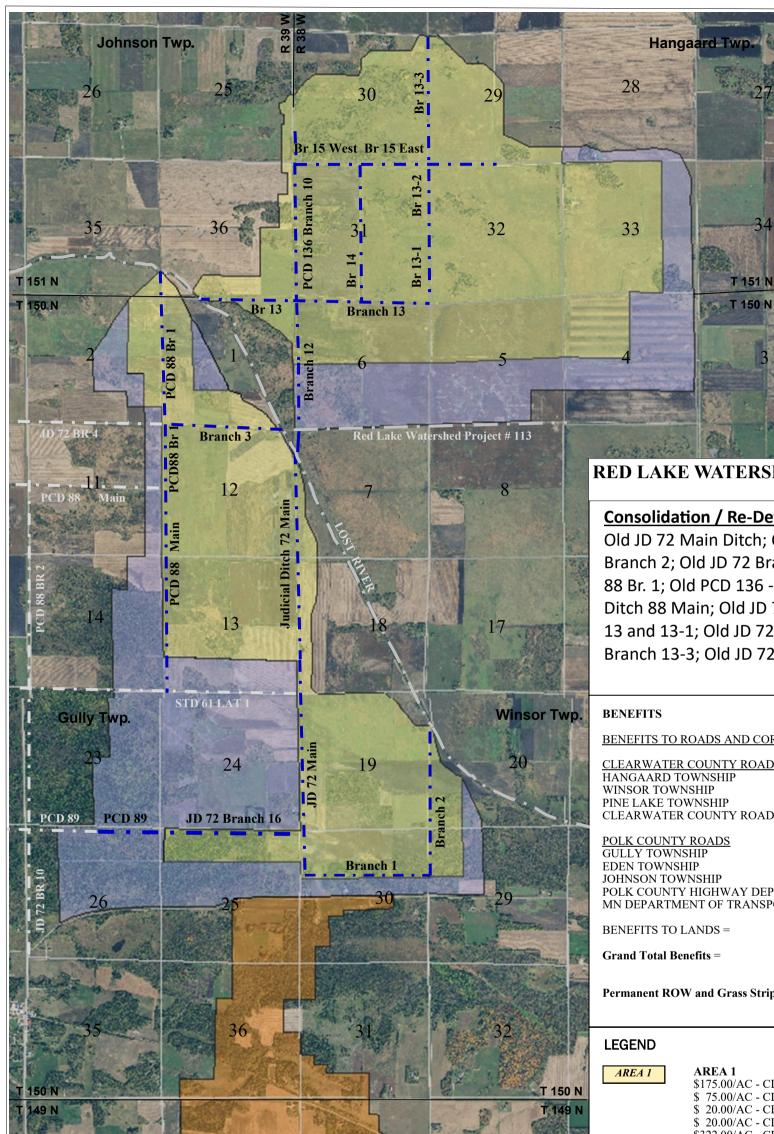
- Permitting
- Public hearing

Project Readiness

- FDR Compatibility Ready
- NRE Compatibility Ready
- Project Readiness Ready
- External Support Ready

	Activities to Date (7/1/16 – Present)	FY 2020 - 2021	FY 2022
Funding	WG \$15K WD \$300K USDA \$500K	WG \$5K WD \$200K	RB \$840k
	Project Development Preliminary Engineering	Final Design Env. Review Permitting	Construction





<u>N</u>

RED LAKE WATERSHED DISTRICT DITCH #18

Consolidation / Re-Determination of Benefits for:

Old JD 72 Main Ditch; Old JD 72 Branch 1; Old JD 72 Branch 2; Old JD 72 Branch 3; Old Polk County Ditch 88 Br. 1; Old PCD 136 - Branch 10; Old Polk County Ditch 88 Main; Old JD 72 Branch 12; Old JD Branch 13 and 13-1; Old JD 72 Branch 13-2; Old JD 72 Branch 13-3; Old JD 72 Branch 14; Old JD 72 Branch

BENEFITS TO ROADS AND CORPORATION	IS	
	ACRES	AMOUNT
CLEARWATER COUNTY ROADS		
HANGAARD TOWNSHIP	16.5	\$ 2,582.00
WINSOR TOWNSHIP	28.5	\$ 4,478.00
PINE LAKE TOWNSHIP	8.0	\$ 80.00
CLEARWATER COUNTY ROADS	13.5	\$ 855.00
POLK COUNTY ROADS		
GULLY TOWNSHIP	30.2	\$ 4,010.00
EDEN TOWNSHIP	23.1	\$ 231.00
JOHNSON TOWNSHIP	8.7	\$ 1,523.00
POLK COUNTY HIGHWAY DEPARTMENT	13.5	\$ 2,590.00
MN DEPARTMENT OF TRANSPORTATION	24.8	\$ 248.00
BENEFITS TO LANDS =	24,508	\$ 953,412.51
Grand Total Benefits =		\$ 970,009.51
Permanent ROW and Grass Strip	31.94	\$ 46,933.41

AREA 1 \$175.00/AC - CLASS A (AG1-CROPPED) \$ 75.00/AC - CLASS B (AG 2/HAY/PASTURE) \$ 20.00/AC - CLASS C (WOODLOTS/CONSERVATION) \$ 20.00/AC - CLASS D (NON-CONVERTED WETLANDS) \$322.00/AC - CLASS E (CONVERTED WETLAND AG)

N.T.S		PREPAIRED BY: Jerry Bennett, Roger Beiswenger, Rob Wagner
Date 2-22-2020 Sheet 1 of 1	Polk County—Clearwater County Red Lake Watershed District Joint Board	BENEFIT MAP
Eden Twp.	Pine Lake Twp.	Drainage Ditch Systems not under Consolidation
	8 PCD 89	 \$ 10.00/AC—OUTLET BENEFIT (ALL) \$ 0.00/AC—NON-CONVERTED WETLANDS (ALL) Ditches under Redetermination of Benefits and
	AREA 3	 \$ 37.50/AC - CLASS B (AG 2/HAY/PASTURE) \$ 10.00/AC - CLASS C (WOODLOTS/CONSERVATION) \$ 10.00/AC - CLASS D (NON-CONVERTED WETLANDS) \$161.00/AC - CLASS E (CONVERTED WETLAND AG) \$ 75.00/AC—CLASS F (CONVERTED WETLAND PASTURE) AREA 3
	AREA 2	\$322.00/AC - CLASS E (CONVERTED WETLAND AG) \$161.00/AC—CLASS F (CONVERTED WETLAND PASTURE) AREA 2 \$ 87.50/AC - CLASS A (AG1-CROPPED)

Red Lake Watershed District - Administrators Report

March 11, 2021

Red River Watershed Management Board – In LeRoy's absence, Gene and I will be attending the RRWMB at 9:00 am March 16, 2021 via Microsoft Teams.

MAWD Legislative Meeting – MAWD legislative meeting will start March 17th at 1:00 pm. If you want to participate via zoom. If you want to participate, let Tammy know and she will register you.

Moose River Interagency Meeting – Nick and I attended the meeting at 9:30 am March 3rd via zoom. We had full participation from all DNR and Agassiz staff. LeRoy Ose and Gary Kiesow attended in person at the office Board room.

Thief River 1W1P – Corey and I attended the planning meeting held at 10:00 am March 4th. This meeting was to provide updates on progress on project listed in the work plan as well discuss BWSR accounting requirement to assure everyone is on the same page when submitting bills to Arlene for E-Link reporting.

Clearwater River 1W1P – We will be holding a virtual Clearwater River 1W1P meeting at 1:00pm March 24th.

Red Lake River 1W1P – I attended a Microsoft Teams meeting with MSTRWD Administrator Morteza Maher, BWSR staff Henry VanOffelen and Matt Fisher. The meeting was called by BWSR to discuss the overlap between the HUC 8 boundary and watershed boundary between our two Districts. Concerns with BWSR is that the formula for dispersing implementation funds for the 1w1p could cause problems, in that the funding uses the HUC 8 boundary which could result in funds to be dispersed for the RLR1W1P but lies in the jurisdiction of MSTRWD or vice versa. The two Districts formed a JPB for the Grand Marais which spells out jurisdictional issues such as maintenance of the restored Grand Marais and that of Watershed Ditch 6. Morteza and I felt that the concerns or chance of doing 1w1p work in those areas is so remote that going through the process approving each other plans is most likely more cumbersome than it is worth.

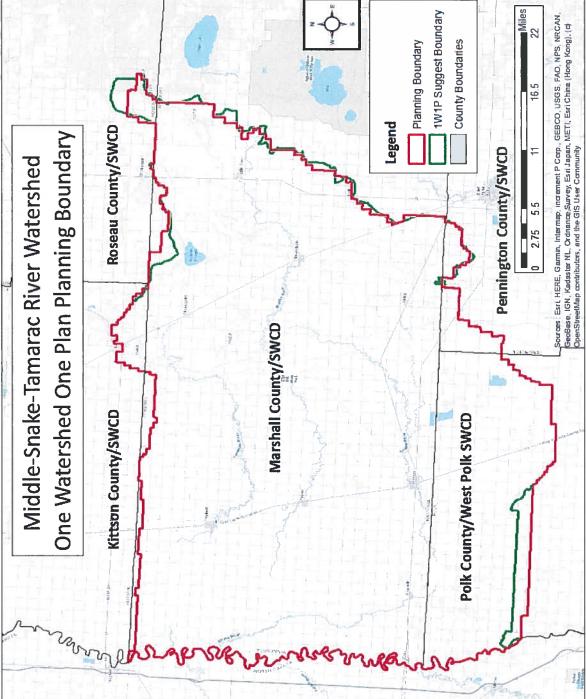


Figure 1